

Consolidated financial statements As of 31 March 2024

عالم جديد احنا أوله

16710 **©**16710



Mostafa Shawki

Accountaility State Authority Central Administration For Financial Supervision of Banks

Translation of Limited Review Report

Originally Issued In Arabic

Limited Review Report
of The Consolidated Interim Financial Statement As of March 31,2024

To the Board of Directors of Export Development Bank of Egypt (S.A.E)

Introduction

We have performed a limited review for the accompanying Consolidated interim financial statements of Export Development Bank Of Egypt (S.A.E) which comprise of the Consolidated financial position as of 31 March 2024 and the related Consolidated statements of income, comprehensive income, changes in equity and cash flows for the three months then ended, and a summary of significant accounting policies and other explanatory notes. Management is responsible for the preparation and fair presentation of these Consolidated interim financial statements in accordance with the Central Bank of Egypt's rules issued on 16 December 2008.as amended by the regulations issued on February 26,2019 and circular dated December 14,2021 and the prevailing Egyptian Laws related to the preparation of the consolidated interim financial statements. Our responsibility is to express a conclusion on these consolidated interim financial statements based on our limited review.

Scope of Limited Review

We conducted our limited review in accordance with Egyptian Standard on Review Engagements No. 2410, "Limited Review of Interim Financial Statements of an Entity Performed by its Independent Auditor." A limited review of interim financial statements consists of making inquiries, primarily of persons responsible for financial and accounting matters in the bank, and applying analytical and other limited review procedures. A limited review is substantially less in scope than an audit conducted in accordance with Egyptian Standards on Auditing and consequently does not enable us to obtain assurance that we would become aware of all significant matters that might be identified in an audit. Accordingly, we do not express an audit opinion on these consolidated interim financial statements.

Conclusion

Based on our limited review, nothing has come to our attention that causes us to believe that the accompanying consolidated interim financial statements do not present fairly, in all material respects, the consolidated financial position of Export Development Bank of Egypt (S.A.E) as at 31 March 2024 and of its consolidated financial performance and its consolidated cash flows for the three months then ended in accordance with the Central Bank of Egypt's rules issued on 16 December 2008 as amended by the regulations issued on February 26,2019 and circular dated December 14,2021 and in the light of the prevailing Egyptian laws and regulations relating to the preparation of these consolidated interim financial statements.

Cairo, May 19,2024

Auditors

Mrs. Hoda Mostafa Shawki

2 Mary 18

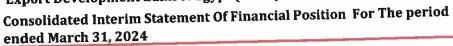
MAZARS Mostafa Shawki

Mr. Mohamed Ahmed Mahmoud Awad

Undersecretary

Accountability State Authority

Export Development Bank of Egypt (S.A.E.)





	<u>Notes</u>	March 31.2024 EGP Thousands	Dec. 31.2023 EGP Thousands
Accete			
Assets Cash and Balances with Central Bank of Egypt	(11)	8,806,349	9,184,743
Due from banks	(12)	33,570,515	20,722,864
Financial Assets at Fair value through P&L	(13)	843,571	524,342
Loans and advances to customers	(14)	60,707,729	52,133,245
Loans and advances to Edistonie S	(14)	1,036,836	691,776
Financial Derivatives	(15)	283	4,211
	, ,		
Financial Investments: -Financial Assets at Fair value through OCI	A/(16)	23,955,697	21,436,004
-Financial Assets at Fair Value through 9 5Financial Assets at Amortized Cost	B/(16)	7,064,714	7,934,115
-Financial Assets at Amortized dost	(17)	6,875	6,875
Financial investments in associated	(18)	157,870	146,070
Intangible assets	(19)	4,759,674	4,422,805
Other assets	(20)	1,224,113	1,220,543
Fixed assets	(21)	287	247
Deferred tax Assets	()	142,134,513	118,427,840
Total Assets		HEST STATE OF THE STATE OF	
Liabilities and shareholders' equity			
<u>Liabilities</u>	(22)	13,086,743	12,413,957
Due to banks	(23)	19,630	19,913
Repruchase agreement - Sale treasury bills	(24)	107,442,430	86,707,383
Customers' deposits	(25)	50,000	50,000
Debt Instruments	(26)	2,299,081	1,839,965
Other loans	(27)	2,976,539	2,344,675
Other liabilities	(28)	519,101	381,741
Other provisions	(21)	143,789	69,026
Deferred tax Liabilities	(21)	126,537,314	103,826,660
<u>Total liabilities</u>			
Shareholders' equity	(29)	7,441,104	6,600,960
Paid up capital	(29)	2,455,564	840,144
Amounts paid under the capital increase account		2,173,280	1,747,230
Reserves	(29)	3,300,845	5,193,697
Retained Earnings		226,406	219,149
Non-Controlling interests		15,597,199	14,601,180
Total shareholders' equity		142,134,513	118,427,840
Total liabilities and shareholders' equity		TANITO IN TO	

* The accompanying notes are an integral part of these financial statements.

* Limited Review Report attached

Mohamed Fatouh Emam

Head Of Finance Group

Auditors

Mrs. Hoda Mostafa Shawki

MAZARS Mostafa Shawki

Mohamed Ahmed Mahmoud Awad

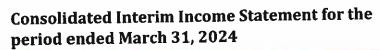
Chairman

Almed Mohamed Galal

Undersecretary

Accountability State Authority

Export Development Bank of Egypt (S.A.E.)





	Notes	The Period Ended March 31.2024 EGP Thousands	The Period Ended <u>March 31,2023</u> <u>EGP Thousands</u>	
nterest income & loans and similar income	(5)	4,657,493	2,948,511	
nterest income & loans and similar expenses	(5)	(2,685,531)	(1,782,039)	
Net Interest Income		1,971,962	1,166,472	
Fees and commissions Income	(6)	539,621	417,266	
Fees and commissions Expenses	(6)	(109,230)	(72,027)	
Net fees & commissions income		430,391	345,239	
Net Trading Income	(7)	205,580	152,628	
Profit (Losses) from Financial Investments	(16)	10,562	3,425	
Change of expected credit losses charge	(8)	(164,962)	(168,573)	
Administrative expenses	(9)	(801,176)	(564,605)	
Other operating income (expense)	(10)	(125,046)	(61,713)	
Net profit before Tax		1,527,310	872,873	
_		(436,070)	(305,128)	
Income Tax		3,873	(3,870)	
Deferred tax Net profit for the financial period		1,095,113	563,875	
Represented in:		1,086,823	556,538	
Bank's shareholders		8,290	7,337	
Non-Controlling interests		1,095,113	563,875	

^{*} The accompanying notes are an integral part of these financial statements.

Mohamed Fateuh Emam

Head Of Finance Group

Export Development Bank of Egypt (S.A.E.)



Consolidated Interim statement of Other Comprehensive Income For The Period Ended March 31, 2024

	The Period Ended March 31,2024 EGP Thousands	The Period Ended <u>March 31,2023</u> <u>EGP Thousands</u>
Net profit for the Period <u>Items that are not be reclassified through profit and loss</u>	1,095,113	563,875
Change in fair value of equity instruments measured at fair value through comprehensive income Revaluation differences of mutual funds at fair value through OCI Revaluation differences of foreign exchange rates for equity instruments at fair value through OCI Income Taxes	(5,364) 4,962 197,910 (79,362)	(11,499) 2,344 76,919 4,214
Items reclassified through profit and loss		
Change in fair value of debt instruments measured at fair value through comprehensive income Effect of ECL in fair value of debt instruments measured at fair value through comprehensive income	155,213 149,797	(88,399) 43,639
Total other comprehensive income for the Period	1,518,267	591,094

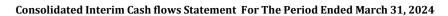
-3-

^{*} The accompanying notes are an integral part of these financial statements.



						Reserves						
March 31,2023	Issued & Paid up capital	Amounts paid under the capital increase account	<u>Legal Reserve</u>	General Reserve	<u>Special</u> <u>Reserves</u>	<u>Capital Reserves</u>	Banking Risk Reserve	General Banking Risk Reserve Acquired Assets	Reserve of revaluation at Fair value through OCI	Retained Earnings	Non- controllable interests	Total
	EGP Thousands	EGP Thousands	EGP Thousands	EGP Thousands	EGP Thousands	EGP Thousands	EGP Thousands	EGP Thousands	EGP Thousands	EGP Thousands	EGP Thousands	EGP Thousands
Balance at the beginning of the Period	5,273,600	327,360	525,994	31,347	32,842	195,431	231,334	1,913	118,938	3,065,509	190,011	9,994,279
Increasing the issued and paid-up capital through Cash Subscription	327,360	(327,360)	-	-	-	-	-	-	-	-	-	-
Amounts paid under the capital increase account	-	840,144	-	•	-	-	-	-	ē	(840,144)	-	-
Transferred to General Reserve	-	-	-	2,117	-	-	-	-	-	(3,000)	884	-
Transferred to Legal Reserve	-	-	130,675	-	-	-	-	-	-	(132,501)	1,825	(0)
Transferred to Capital Reserve	-	-	-	-	-	3,000	-	-	-	(3,022)	22	0
Transferred to General Banking Risk Reserve	-	-	-	-	-	-	85,162	-	-	(85,162)	-	-
Transferred to Banking Risk Reserve-Assets acquired	-	-	-	-	-	-	-	1,957	-	(1,957)	-	
Net change in Expected Credit Losses on debt instruments at Fair value through OCI	-	-	-	-	-	-	-	-	43,639	-	-	43,639
Net change in Fair Value through OCI	-	-	-	-	-	-	-	-	(20,634)	-	-	(20,634)
Deferred tax - fair value differences of Fair value through OCI	-	-	-	-	-	-	-	-	4,214	-	-	4,214
Transferred to retained earnings		-			-	-	-	-	-	(1,695)	(8,329)	(10,024)
Dividends paid		-			-	-	-	-	-	(264,234)		(264,234)
Net profit for the Period	-	-	-	-	-	-	-	-	-	556,538	7,337	563,874
Balance at the end of the Period	5,600,960	840,144	656,669	33,464	32,842	198,432	316,495	3,870	146,157	2,290,334	191,750	10,311,114
March 31,2024												
Balance at the beginning of the Period	6,600,960	840,144	716,311	205,981	32,842	198,432	316,495	3,870	273,298	5,193,699	219,149	14,601,180
Increasing the issued and paid-up capital through cash		-		-		-	-	-	-	-	-	-
Increasing the issued and paid-up capital through Free shares	840,144	(840,144)	-	-	-		-		-	-	-	-
Amounts paid under the capital increase account		2,455,564					-			(2,455,564)	-	
Transferred to legal reserve		-	323,067	-	-		-		-	(323,298)	231	0
Transferred to capital reserve		-				309			-	(323)	14	(0)
Transferred to General Banking Risk Reserve							(315,585)			315,585		
Transferred to Banking Risk Reserve-Assets acquired								1,710		(1,710)		
Effect of ECL in fair value of debt instruments measured at fair value through OCI		-			-	-		-	149,797		-	149,797
Transferred from Banking Risk Reserve-Assets acquired to Retained Earnings	-	-	-	-	-	-	-	(5,580)	-	5,580		-
Net change in Fair value through OCI	-	-	-			-		-	352,720		•	352,720
Deferred tax - fair value differences of Fair value through OCI		-	•	-	•	-	•	-	(79,361)	•	•	(79,361)
Net change in Special Reserve		-	-	•	(1,023)	-	•	-	•	•	(427)	(1,451)
Change in Non-controlling Interest of EGE		-	-		-	-	-	-	-	-	(156)	(156)
Transferred to retained earnings		•	-	-	-	•	-	•	-	(4,310)	(695)	(5,005)
Dividends paid		-		•	-	-	•	-	•	(515,636)	•	(515,636)
Net profit for the financial Period	•	•	•	•	•	•	•	-	•	1,086,822	8,290	1,095,113
Balance at the end of the Period	7,441,104	2,455,564	1,039,378	205,981	31,819	198,741	909		696,452	3,300,845	226,406	15,597,199

 $[\]ensuremath{^*}$ The accompanying notes are an integral part of these financial statements.





Cash flows from operating activities Net profit before income tax Adjustments to reconcile net profit to cash provided from operating activities: Fixed Assets Depreciation		EGP Thousands	EGP Thousands
Adjustments to reconcile net profit to cash provided from operating activities: Fixed Assets Depreciation			
Adjustments to reconcile net profit to cash provided from operating activities: Fixed Assets Depreciation		1,527,310	872,873
Fixed Assets Depreciation		1,027,010	0. 2, 0.0
•			
T	(20)	31,934	34,219
Intangible Assets Amortization	(18)	29,631	14,916
Expected of Credit losses for Loans and overdrafts for customers	(8)	57,157	124,212 36,575
Expected of Credit losses for Treasury bills Expected of Credit losses for Treasury Bonds	(8) (8)	109,186 4,337	30,373 178
Expected of Credit losses for Treasily Bolids Expected of Credit losses for Loans and overdrafts for Banks	(8)	(9,699)	41
Expected of Credit losses for Due from banks	(8)	1,349	6,243
Expected of Credit losses for Corporate Bonds	(8)	(1)	435
Expected of Credit losses for Accrued revenues	(8)	2,635	889
Reversal - Expected of Credit losses for other Provisions	(28)	125,000	32,331
Profit (Loss) Reserve Acquired Assets	(10)	(1,395)	-
revaluation differences of Financial Investments at fair value through OCI FX		(780,537)	(336,875)
Foreign currencies revaluation differences of provisions	(28)	78,223	12,868
(other than provision for loans) amortization for Discount and premium for Financial Investments		(18,651)	(5,433)
Operating profit before changes in assets and liabilities used in operating activities		1,156,480	793,474
operating profit before changes in assets and habilities used in operating activities			
Not Journey (in ourse) in Associa () Linkillation			
Net decrease (increase) in Assets & Liabilities Due from banks	(12)	510,750	992,393
Treasury bills and other governmental notes	(12)	(10,120,438)	1,937,058
Financial Assets at Fair value through P&L	(13)	(7,133)	3,273
Loans and advances to customers and banks	(14)	(9,104,080)	(7,561,152)
Financial Derivatives	(15)	(3,928)	-
Inventory		-	81
Other assets	(19)	(229,333)	311,926
Due to banks	(22)	672,786	(941,727)
Repruchase agreement - Sale treasury bills	(23)	(283)	(631,432)
Customers' deposits	(24)	20,735,047	7,339,171
Other liabilities Income tax paid	(27)	499,927 (302,082)	564,244 (158,406)
Other provisions	(28)	(8,208)	(4,886)
•	(=-,		
Net cash flows provided from Operation activities		3,799,504	2,644,018
Cash flows from investing activities			
Proceeds from sale of Acquired Assets	(20)	(28,697)	(146,157)
Capital Profits	(20)	18,500	-
Payments for the purchase of Intangible Assets	(18)	(35,242)	(19,533)
Proceeds from redemption of OCI Financial investments	A/(16)	350,248	399,731
Purchases of Financial investments by Amortized cost	B/(16)	(231,452)	(750,915)
Proceeds from redemption of Financial investments by Amortized cost	B/(16)	1,464,101	2,422,090
Net cash flows provided from investing activities		1,537,458	1,905,217

For External Use - 5 -



	Notes	March 31,2024	March 31,2023
Cash flows from financing activities		EGP Thousands	EGP Thousands
Net proceeds (repayments) from debt instruments & other loans	(26)	459,116	(1,618)
Paid Dividends		(515,636)	(264,234)
Change in retained earnings-Shareholders' Equity		(5,005)	(10,024)
Net cash flows used in financing activities		(61,525)	(275,876)
Net increase in cash and cash equivalents during the Period	(31)	5,275,438	4,273,359
Cash and cash equivalents at the beginning of the Period		30,945,143	11,665,357
Cash and cash equivalents at the end of the Period		36,220,580	15,938,716
•			
Cash and cash equivalents are represented in:			
Cash and due from Central Bank of Egypt	(11)	8,806,349	8,439,114
Due from banks	(12)	33,570,515	12,499,344
Treasury bills and other governmental notes		22,856,264	15,354,081
Balances with Central bank of Egypt (Mandatory reserve)	(11)	(8,288,235)	(7,808,776)
Balances due from Banks with maturities more than three months	(12)	-	(617,966)
Treasury bills and other governmental notes with maturities more than three months		(20,724,314)	(11,927,081)
Cash and cash equivalents at the end of the Period		36,220,580	15,938,716

Non-Cash Transaction

^{*} EGP 12,604 thousands value of fixed asset additions transferred from debit balances to fixed assets during the Period, the impact of which has been cancelled from the change in debit balances, fixed assets and intangible assets.

^{*} EGP 423,156 thousands value of the revaluation of financial investments at Fair value through OCI has been cancelled from the change Equity Reserve and financial investments at Fair value through OCI and financial investments by amortized cost, deferred tax and retained earnings.

^{*} EGP 137,245 thousands value of acquired assets transferred from Loans and other debit balances during the Period, the impact of which has been cancelled from the change in debit balances and Loans and advances to customers.

^{*} The accompanying notes are an integral part of these financial statements.



1. General information

Export Development Bank of Egypt (Egyptian Joint Stock Company) was established on July 30, 1983 in the Arab republic of Egypt, the head office located in New Cairo at 78, south teseen, New Cairo, the bank is listed in the Egyptian stock exchange (EGX). The objective of the Bank is to encourage, develop Egyptian export activities, and assist in developing agricultural, industrial, and commercial and service exporting sectors, also to provide all banking services in local and foreign currencies through its head office and forty-four branches and the number of employees has reached 1675 employee on the date of financial statement. The bank's fiscal year begins on 1st January and ends on 31st December.

These Financial Statements have been approved by Board of Directors on 19 May 2024.

2. Summary of significant accounting policies

The principal accounting policies applied in the preparation of these consolidated financial statements are set out below, these policies have been consistently applied to all the years presented, unless otherwise stated.

2.1 Basis of preparation of the consolidated financial statements

These consolidated financial statements have been prepared in accordance with the instructions of the Central Bank of Egypt approved by the Board of Directors on December 16, 2008, as well as in accordance with the instructions for preparing financial statements for banks in accordance with the requirements of International Financial Reporting Standard (9) "Financial Instruments" issued by the Central Bank of Egypt on February 26, 2019, and reference is made to Egyptian accounting standards in matters not specifically provided for in these rules and instructions.

The Bank has prepared the consolidated financial statements of the Bank and its subsidiaries in Accordance with Egyptian accounting standards. The subsidiaries have been entirely grouped in the consolidated financial statements, and they are the companies in which the Bank has, directly and indirectly, more than half of the voting rights or has the ability to control the financial and operational policies of the subsidiary by paying regardless of the type of activity, the bank's consolidated financial statements can be obtained from the bank's management. Investments in subsidiaries and sister companies are presented in the Bank's separate financial statements and accounted for at cost less impairment losses.

The financial statements of the companies have been compiled according to the latest financial statements of the subsidiaries on March 31, 2024.

2.2 Basis of consolidation

(a) Subsidiaries

- Subsidiaries are all entities over which the bank has owned directly or indirectly the power to govern the financial and operating policies generally accompanying a shareholding of more than one half of the voting rights. The existence and effect of potential voting rights that are currently exercisable or convertible are considered when assessing whether the bank has the ability to control the entity.
- The group fully consolidates its subsidiaries from the effective date in which control is obtained till such control ceases to exist.
- The subsidiary companies which have been owned indirectly have been consolidated from June 30, 2013.



Subsidiaries companies consolidated by the bank (The holding co.) represented in the following as at December 31, 2023:

	March 31,2024	<u>%</u>	Dec 31,2023	<u>%</u>
	EGP Thousands		EGP Thousands	
Egypt Capital Holding Company	410,979	99.99	410,979	99.99
International holding for financial investments	5,000	99.99	5,000	99.99
BETA Financial holding	106,989	99.99	106,989	99.99
Export Credit Guarantee Company of Egypt	176,383	70.55	176,383	70.55
Egyptian company for real estate investments	11,850	39.50	11,850	39.5
A BETA for real estate investment	67,940	39.50	67,940	39.5
Egypt Capital for real estate investments	3	0.05	3	0.05
EBE FACTORS Company	170,279	85.139	112,500	83.33

The Touristic Investment Company (Sahl Hashish)& Egyptian Tourism Development Company (one of Egypt's Capital Holding Company's subsidiaries) represent an indirect investment that has been consolidated.

Law No. 178 of 2023 on the Egyptian Export and Investment Guarantee Agency was issued, according to which the law regulating the company's business No. 21 of 1992 was canceled, and the procedures for the Central Bank of Egypt to acquire all its shares are being completed.

A brief description of the activities of the Group:

- Egypt Capital Holding Company:

Is an Egyptian joint stock company in accordance with the provisions of Law No. 95 of 1992 and its executive regulations (holding companies) of the Egyptian Export Development Bank. The purpose of the company is to participate in establishing companies that issue their securities and increase their capital.

- International holding for Development and Financial Investments:

Is an Egyptian joint stock company in accordance with the provisions of Law No. 95 of 1992 and its executive regulations (holding companies) of the Egyptian Export Development Bank. The purpose of the company is to participate in the establishment of companies that issue their securities and increase their capital.

Beta Financial Holding Company:

Is an Egyptian joint stock company pursuant to the provisions of Law No. 95 of 1992 and its executive regulations (Holding Companies) of the Egyptian Export Development Bank. The purpose of the company is to participate in the establishment of companies that issue their securities and increase their capital.

Export Credit Guarantee Company of Egypt:

The Export Development Bank of Egypt stated that it is one of its main purposes to "develop and implement a system to secure the exporters of national goods against commercial and non-commercial risks which may be exposed to them for reasons not due to the exporter's fault, whether arising before the delivery of goods contracted for export or after the delivery, in accordance with the rules set by the Board of Directors of the bank. "The bank performed this task by establishing the Egyptian Company for Export Guarantee in 1992, "an Egyptian joint stock company".

Egyptian company for real estate investments:

Is an Egyptian joint stock company in accordance with the provisions of Law No. 159 of 1981 and its executive regulations are subordinate to the Egyptian Export Development Bank. The purpose of the company is to engage in real estate investment activity of all types throughout the Arab Republic of Egypt.

Notes to the Consolidated Financial Statements For the period ended 31 March 2024



- A Beta Company for Real Estate Investments:

Is an Egyptian joint stock company in accordance with the provisions of Law No. 159 of 1981 and its executive regulations are subordinate to the Egyptian Export Development Bank. The purpose of the company is to engage in real estate investment activity of all types throughout the Arab Republic of Egypt.

Egypt Capital Real Estate Investment Company:

Is an Egyptian joint stock company in accordance with the provisions of Law No. 159 of 1981 and its executive regulations are subordinate to the Egyptian Export Development Bank. The purpose of the company is to engage in real estate investment activity of all types throughout the Arab Republic of Egypt.

Egyptian Tourism Development Company:

Is an Egyptian joint stock company in accordance with the provisions of Law No. 159 of 1981 and its executive regulations are subordinate to the Egyptian Export Development Bank. The purpose of the company is to establish various tourism projects and establishments such as tourist villages, hotels, motels, establishment and ownership of floating hotel establishments already existing, issuing licenses and restaurants, exploiting, managing, selling and leasing these units in whole or in part and providing all necessary and complementary services to these establishments and to direct all the tourism activities mentioned above both inside and outside the Arab Republic of Egypt and may have an interest or to participate in any way with companies and other establishments that carry out activities similar to their activities or which may have cooperated to achieve their purpose in Egypt And abroad.

Tourism Investment Company in Sahl Hashish:

The Tourism Investments Company was established in Sahl Hashish, "Oberoi Hurghada - Previously - Egyptian Joint Stock Company" in accordance with the provisions of Law No. 230 of 1989 on the approval of the General Authority for Investment on 19 September 1994 under the Egyptian Export Development Bank. The purpose of the company is to establish a five-star tourist village.

EBE FACTORS Company:

The EBE Factors Company was established in accordance with Law 159 of 1981 and is subject to the capital market law and has been registered in the commercial registry and has obtained a license to practice the activity from financial supervisory authority.

The purchase method is used to account for the Group's acquisitions of companies. The cost of an acquisition is measured at the fair value of the assets given, equity instruments issued and liabilities incurred or accepted at the date of exchange, plus any direct costs attributable to the acquisition. Specified assets acquired and liabilities and contingent liabilities accepted are measured at their fair value at the acquisition date, regardless of the existence of any non-controlling interest. The excess of the acquisition cost over the fair value of the group's share in the net assets, including Specified assets and contingent liabilities acquired, is recorded as goodwill, and if the acquisition cost is less than the fair value of that net, the difference is recorded directly in the income statement.

B/2 - Transactions excluded when compiling the financial statements

When consolidating, transactions, balances and unrealized profits arising from transactions between group companies are excluded, and unrealized losses are excluded unless they provide evidence of impairment in the value of the transferred asset. The accounting policies of the subsidiaries are changed whenever necessary so as to ensure that uniform policies are applied to the group and the financial statements of the subsidiaries are compiled according to the latest approved balance sheet.

B/3 - Transactions with Non-Controlling interest holders

The group considers transactions with non-controlling interest as transactions with parties outside the group, and profits and losses resulting from the sale to non-controlling interest are recognized in the income statement, and purchases from non-controlling interest result in goodwill, which represents the difference between the consideration paid for the acquired shares and the book value of net assets to the subsidiaries company.



(b) <u>Associates</u>

Associates are all entities over which the Bank has significant influence directly or indirectly but not control, generally accompanying a shareholding of between 20% and 50% of the voting rights.

The Accounting for subsidiaries and associates are recorded by cost method, investments are recognized by the cost of acquisition including any good will, deducting impairment losses in value.

2.3 Segment reporting

A business segment is a group of assets and operations related to providing products or services that are subject to risks and returns that are different from those of other business segments. A geographical segment is engaged in providing products or services within a particular economic environment that are subject to risks and returns different from those of segments operating in different economic environments.

2.4 Foreign currency translation

(a) Functional and presentation currency

The financial statements are presented in Egyptian pound, which is the Bank's functional and presentation currency.

(b) Transactions and balances in foreign currencies

- The bank holds accounts in Egyptian pounds and proves transactions in other currencies during the financial year on the basis of prevailing exchange rates at the date of the transaction, and re-evaluation of balances of assets and liabilities of other monetary currencies at the end of the financial period on the basis of prevailing exchange rates at that date, and is recognized in the list Gains and losses resulting from the settlement of such transactions and the differences resulting from the assessment within the following items:
 - Net trading income or net income from financial instruments classified at fair value through profit and loss of assets / liabilities held for trading or those classified at fair value through profit and loss according to type.
 - Shareholders' equity of financial derivatives which are eligible qualified hedge for cash flows or eligible for qualified hedge for net investment.
 - Other operating revenues (expenses) for the rest of the items.
 - Changes in the fair value of monetary financial instruments denominated in foreign currencies and classified as Financial Investments at Fair value through OCI (debt instruments) are analyzed into valuation differences resulting from changes in amortized cost of the instrument, translation

differences arising from changes in foreign exchange rates and differences resulting from changes in the fair value of the instrument. Valuation differences are recognized in profit or loss to the extent they relate to changes in amortized cost and changes in exchange rates which are reported in the income statement under the line items 'revenues from loans and similar activities' and 'other operating revenues (expenses)' respectively. The remaining differences resulting from changes in fair value of the instrument are carried to 'reserve for cumulative change in fair value of Financial Investments at Fair value through OCI in the equity section.

- Valuation differences resulting from measuring the non-monetary financial instruments at fair value include gains and losses resulting from changes in fair value of those items. Revaluation differences arising from the measurement of equity instruments classified as at fair value through profit or loss are recognized in the income statement, whereas the revaluation differences arising from the measurement of equity instruments classified as available for sale financial investments are carried to 'reserve for cumulative change in fair value of Financial Investments at Fair value through OCI investments' in treasury bills section.

(c) Treasury bills

Treasury bills are recognized at their acquisition cost and appear in the statement of financial position at fair value excluding the balance of unearned returns.



2.5 Financial assets

The Bank classifies its financial assets in the following categories:

Financial assets classified as at fair value through profits or loss, loans and receivables, Financial Investments by Amortized cost, and Financial Investments at Fair value through OCI. The Bank's classification depends on the nature and purpose of the financial assets and is determined at the time of initial recognition.

Management determines the classification of its investments at initial recognition.

Financial assets and liabilities

1. Initial Recognition

All "regular" purchases and sales of financial assets are recognized on the trade date, the date on which the bank commits to purchase or sell the asset. Regular purchases and sales are the purchases and sales of financial assets that require delivery of assets within the time frame generally provided by law or by market norms.

Financial assets or liabilities are measured initially at fair value plus, in the case of an item not carried at fair value through profit or loss, transaction costs that are directly attributable to the acquisition or issue.

2. Measurement and Classification

On initial recognition, financial assets are classified as measured at cost, carried at fair value through other comprehensive income or at fair value through profit or loss. Financial assets are measured at amortized cost when each of the following conditions are met and is not classified as at fair value through profit or loss:

- Assets are retained in a business model that is intended to hold assets in order to collect contractual cash flows:
- The contractual terms of the financial assets on specific dates result in cash flows which are only payments on the original amount and interest on the original amount outstanding.

Financial assets are measured at fair value through other comprehensive income only when both of the following conditions are met and are not classified as at fair value through profit or loss:

Assets are retained in the business model, which is intended to achieve both the collection of contractual cash flows and the sale of financial assets. The contractual terms of the financial assets on specific dates result in cash flows that are only payments on the original amount and interest on the original amount outstanding. Upon initial recognition of equity investments that are not held for trading, the Bank may elect irrevocably to present changes in fair value in other comprehensive income. This choice is made on an investment-by-investment basis.

Expected credit losses (ECL)

The requirements in IFRS 9 represent a material change from the requirements of EAS number 26 Financial Instruments: Recognition and Measurement. The new standard leads to fundamental changes in the accounting of financial assets and some aspects of accounting of financial liabilities.

- The Bank applies a three-stage approach to measure expected credit losses for financial assets carried at amortized cost and debt instruments classified as at fair value through other comprehensive income. Assets are transferred through the following three stages on the basis of changes in the quality of credit ratings since the initial recognition of these assets:
- Stage 1: expected credit losses over 12 months

For exposures where there has been no significant increase in credit risk since initial recognition, the portion of expected long-term credit losses associated with the probability of default over the next 12 months is recognized.



• Stage 2: credit losses over life - non-credit impaired for credit exposures where there has been a significant increase in credit risk since initial recognition, but not credit default, expected credit losses are recognized over the life of the asset.

The Corporate Credit Customer Classification Form includes the assessment of customers based on quantitative and other qualitative criteria with different relative weights, leading to the customer's final evaluation, corresponding to probability of default at the level of the different classification categories, including the future outlook, which depends on the most important macroeconomic indicators to reflect the economic conditions, which in turn affect the customer's classification in the future, noting that credit customers are classified on an individual basis (individual) . With regard to the retail banking portfolio, asset purchase receivables and loans granted to small projects through different products with similar characteristics, they are evaluated and the expected credit losses are calculated on a consolidated basis (collective) and based on the data in the market.

- When calculating the expected credit losses, the credit rating model contracted with is based on the following equation:

(Probability of default rate X loss given default X Exposure at default) It is measured on an individual or collective basis and includes the corporate and small and medium-sized enterprise credit classification model to prepare a final evaluation of the customer corresponding to probability of default at the level of the different classification categories, including the outlook, which is based on the most important macroeconomic indicators to reflect the economic conditions

that In turn, affects the customer's classification in the future with the calculation of the loss given default of each facility, in addition to the loss given default (LGD) representing the loss in the exposed portion after excluding the expected recovery rate (the present value of what can be recovered from the investment value in the financial asset, whether from guarantees Or cash flows divided by the value at default 1- The recovery rate, and this rate is calculated for each facility individually) and the basis for the calculation is based on the main axes explained as follows:

- Cash flow
- Corresponding collateral to facilitate
- Financial leverage
- Any obligations on the facility with priority in paying for our bank debt

Exposure at default (E.A.D) is represented in the balance used on the date of preparing the position in addition to the amounts that may be used in the future by the client.

The criteria of classifying credit customers in 3 stages:

It includes the basis of classification for the portfolio of credit customers according to the quantitative and qualitative standards specified by the Central Bank and based on the experience of those in charge of management and accordingly, all customers have been classified according to the following criteria:

Stage 1:

Includes all customers who are regular in payment with payment arrears and those customers do not meet any of the criteria mentioned in the second and third stages. For large companies and medium enterprises credit customers, customers classified as risky are listed (1-6).



Stage 2: This stage includes customers who have witnessed a significant increase in credit risk. The classification is done in this stage based on the following criteria:

Info.	Quantitative standards	Quality standards
	-If the borrower delays in paying his	-A significant increase in the interest
	contractual obligations from 30 to 90 days	rate, which may negatively affect the
	From the due date.	borrower's activity and lead to an
		increase in credit risk.
	-All clients who have a credit score 7 (risks	
Large and medium-	need special attention).	-Negative material changes in the
corporate loans		activity and financial or economic
	-A decrease in the creditworthiness of the	conditions in which the borrower
	borrower by three degrees compared to the	operates.
	degree of creditworthiness of the customer	
	at the beginning of dealing with our bank	-Scheduling request due to difficulties
		facing the borrower.
		-Negative material changes in actual
		or expected operating results or cash
		flows.
		-Negative future economic changes
		that affect the borrower's future cash
		flows
		-Early signs of cash flow problems
		such as delays in servicing creditors,
		business loans
	-The borrower's behavior exhibited a usual	Negative future economic changes
	delay in repayment beyond the permissible	that affect the borrower's future cash
	time limit for repayment and with delay	flows
Small and micro	periods, up to a maximum of 30 days.	
enterprise loans, retail		
bank loans and real	-Previous arrears are frequent during the	
estate loans	previous 12 months.	



Stage 3:

This stage includes loans and facilities that have experienced a decline in their value (NPL clients)

Which requires calculating the expected credit loss over the life of the asset on the basis of the difference between the book value and the present value of the expected future cash flows and is classified based on the following criteria:

Info.	Quantitative standards	Quality standards
Large and medium- corporate loans	-grades of credit rating 8,9,10. -and, or Delayed borrower more than 90 days in the payment of contractual installments	-The borrower has defaulted financially. - The disappearance of the active market for the financial asset or one of the borrower's financial instruments due to financial
Small, Micro and infinitesimal Enterprise Loans	- Delayed borrower more than 90 days in the payment of contractual installments become in default case.	difficulties. - The possibility that the borrower will enter the stage of bankruptcy and restructuring due to financial difficulties. - If the financial assets of the borrower are purchased at a
		significant discount that reflects the credit losses incurred.
Retail bank loans and real estate loans	- Delayed borrower more than 90 days in the payment of contractual installments become in default case.	Death or disability of the borrower

It was amended based on the Central Bank's circular to become 180 days.

Where the decision of the Board of Directors of the Central Bank of Egypt was issued at its meeting held on December 7, 2021, which stated:

First: For small and medium companies:

- 1. Customers are included within the third stage in the event of non-compliance with the contractual terms, in the event that there are dues equal to or more than 180 continuous days (instead of 90 days according to the current instructions).
- 2. For customers who were previously listed in the third stage for having dues equal to or more than (90) days, they will be upgraded to the second stage if the dues are less than 180 days, while continuing to retain the expected credit losses calculated for these customers.



Second: For small and medium companies - who are regular in payments according to the center on December 31, 2019 - and their default came as a result of the repercussions of the current crisis:

These customers must be upgraded from the third stage to the second stage, with an emphasis on continuing to calculate the expected credit losses on the basis of the third stage, until the customers fulfill all the conditions for promotion in accordance with the amendments mentioned in the first item above, so that the expected credit losses can be calculated on the basis of the second stage.

Third: All of the above are applied for a period of 18 months starting from December 14, 2021

Defining the concept of default and amending the customer's classification and moving it to the third stage is an integral part of the risk management role, which includes quantitative criteria and other qualitative indicators, in accordance with the international standard for preparing financial statements No. 9 in paragraph No. (B5, 5, 37).

(3) Expected credit losses of NPL (non-performing loans):

Any of the following principles are followed to compute the loss given default (LGD) rate in order to calculate the expected credit losses (ECL) for irregular customers:

- -The present value of future cash flows according to the programmed settlement and scheduling agreements
- -The present value of the list guarantee after excluding judicial expenses related to implementation
- -Historical failure rates

1. Business model

The Bank assesses the objective of the business model in which the asset is maintained at the business portfolio level. This method better reflects how business is managed and how information is presented to management. The following information is taken into consideration

Specific policies and objectives of the business portfolio and practical application of these policies. In particular, whether the management strategy focuses on the achievement of contractual interest income and the realization of cash flows through the sale or retention of assets for liquidity purposes:

- The risks that affect the performance of the business model (and the financial assets that are retained within that business model), how these risks are managed; the frequency, value and timing of the sales in prior periods, the reasons for such sales, as well as their forecast for future sales activities. Information on sales activities cannot be taken into account alone from the rest of the activities. Rather, they are part of a comprehensive assessment of how the Bank achieves the objectives of managing the financial assets as well as how to achieve cash flows.

Financial assets held for trading or managed, whose performance is measured at fair value, are measured at fair value through profit or loss where they are not held to collect contractual cash flows and are not held for the purpose of collecting cash flows And the sale of financial assets.

Assess whether contractual cash flows are only payments of the original amount and interest on the original amount outstanding:

For the purposes of this valuation, the original amount is determined on the basis of the fair value of financial assets at initial recognition. Interest is determined on the basis of the time value of the

money and the credit risk associated with the original principal over a given period of time or other basic lending risk and costs (eg liquidity risk and administrative costs), as well as profit margin.



Reclassification

Financial assets are not recognized after initial recognition, unless the Bank changes the business model to manage financial assets

2. Disposal

Financial assets

The Bank derecognizes the financial assets at the end of the contractual rights of the cash flows from the financial asset or transfers its rights to receive the contractual cash flows in accordance with the transactions in which all significant risks and rewards of ownership relating to the transferred financial asset are transferred or when the Bank has not transferred or retained all the risks The fundamental benefits of ownership and did not retain control of financial assets.

When the financial asset is derecognized, the difference between the carrying amount of the financial asset (or the carrying amount allocated to the financial asset excluded) and the total of the consideration received (including any new acquired asset) In other comprehensive income is recognized in profit or loss.

Effective July 1, 2019, any gain / loss recognized in other comprehensive income in respect of investment securities in equity securities is not recognized in profit or loss on disposal of such securities.

If the terms of the financial assets are modified, the Bank assesses whether the cash flows of the financial assets are substantially different. If there are significant differences in cash flows, the contractual rights to the cash flows from the original financial assets are past due. In this case, the original financial assets are derecognized and the new financial assets are recognized at fair value.

The financial asset (in whole or in part) is derecognized when:

- Expiration of rights to receive cash flows from the original

The Bank has transferred substantially all the risks and rewards of the asset or has not transferred or retained all the material risks and benefits of the assets but transferred control over the assets.

-The financial liability is excluded when the liability has been incorporated or cancel or its tribute

2.6 Offsetting financial instruments

Financial assets and liabilities are offset if there is a legally enforceable right to offset the recognized amounts and there is an intention to settle on a net basis, or to receive the asset and settle the liability simultaneously.

2.7 Derivative financial instruments and hedge accounting

- Derivatives are initially recognized at fair value on the date on which a derivative contract is entered into and are subsequently re-measured at their fair value. Fair values are obtained from quoted market prices in active markets, including recent market transactions, and valuation techniques, including discounted cash flow models and options pricing models, as appropriate. All derivatives are carried as assets when fair value is positive and as liabilities when fair value is negative.
- Embedded derivatives, such as the conversion option in a convertible bond, are treated as separate derivatives when their economic characteristics and risks are not closely related to those of the host contract, provided that the host contract is not classified as at fair value through profit or loss as part of "net trading income". Embedded derivatives are not split if the Bank chooses to designate the entire hybrid contact as at fair value through profit or loss.



- The accounting treatment used to recognize changes in fair value of derivatives depends on whether or not the derivative is designated as a hedging instrument under hedge accounting rules and on the nature of the hedged item. The Bank designates certain derivatives as either:
 - ➤ Hedges of the fair value of recognized assets or liabilities or firm commitments (fair value hedge);
 - ➤ Hedging relating to future cash flows attributable to a recognized asset or liability or a highly probable forecast transaction (cash flow hedge).
 - ➤ Hedging for net investment in foreign operations relating to future cash flows attributable to a recognized (net investment hedge).

Hedge accounting is used for derivatives designated in a hedging relationship when the criteria are met.

- The Bank documents, at the inception of the transaction, the relationship between hedged items and hedging instruments, as well as its risk management objective and strategy for undertaking various hedge transactions. The Bank also documents its assessment, both at hedge inception and on an ongoing basis, of whether the derivatives that are used in hedging transactions are highly effective in offsetting changes in fair value of hedged items.

2.7.1 Fair value hedge

Changes in the fair value of derivatives that are designated and qualify as fair value hedges are recognized in profit or loss immediately, together with any changes in the fair value of the hedged asset or liability that are attributable to the hedged risk.

The effective portion of changes in the fair value of the interest rate swaps and the changes in the fair value of the hedged item attributable to the hedged risk are recognized in the 'net interest income'. The effective portion of changes in the fair value of the currency swaps are recognized in the 'net trading income'. Any ineffectiveness is recognized in profit or loss in 'net trading income'.

When the hedging instrument no longer qualified for hedge accounting, the adjustment to the book value of a hedged item is amortized which are accounted for using the amortized cost method, by charging to the profit and loss to the maturity. The adjustments made to the book value of the hedged equity instrument remains in the equity section until being excluded.

2.7.2 <u>Cash flow hedge</u>

The effective portion of changes in the fair value of derivatives designated and effective for cash flow hedge shall be recognized in equity while changes in fair value relating to the ineffective portion shall be recognized in the income statement in "net trading income".

Amounts accumulated in equity are transferred to income statement in the relevant periods when the hedged item affects the income statement. The effective portion of changes in fair value of interest rate swaps and options are reported in "net trading income".

When a hedged item becomes due or is sold or if hedging instrument no longer qualifies for hedge accounting requirements, gains or losses that have been previously accumulated in equity remain in equity and shall only be recognized in profit or loss when the forecast transaction ultimately occurs. If the forecast transaction is no longer expected to occur any related cumulative gain or loss on the hedging instrument that has been recognized in equity shall be reclassified immediately to income statement. If the hedge no longer meets the criteria for hedge accounting, the adjustment to the carrying amount of a hedged item that is measured at amortized cost is amortized to profit or loss over the period to maturity.

2.7.3 Net investment hedge

Accounting for net investment hedge is the same for cash flows hedge. Profit or loss from hedging instrument related to the effective portion of the hedge to be recognized in Equity, while it is recognized in the income statement directly for hedging instrument not related to the effective portion. Accumulated profit or loss in equity to be transferred to the income statement upon disposal of foreign transactions.

2.7.4 Derivatives that do not qualify for hedge accounting

Interest on and changes in fair value of any derivative instrument that does not qualify for hedge accounting is recognized immediately in the income statement in "net trading income" line item. However, gains or losses arising from changes in the fair value of derivatives that are managed in conjunction with designated financial

Notes to the Consolidated Financial Statements For the period ended 31 March 2024



assets or financial liabilities are included in "net income from financial instruments designated at fair value through profit or loss".

2.8 Interest income and expense

Interest income and expense for all interest-bearing financial instruments, except for those classified as held for trading or designated as at fair value through profit or loss, are recognized within 'interest income' and 'interest expense' in the income statement using the effective interest rate method. The effective interest rate method is a method of calculating the amortized cost of a financial asset or a financial liability and of allocating the interest income or interest expense over the relevant period. The effective interest rate is the rate that exactly discounts estimated future cash payments or receipts through the expected life of the financial instrument or, when appropriate, a shorter period to the net carrying amount of the financial asset or financial liability. When calculating the effective interest rate, the Bank estimates cash flows considering all contractual terms of the financial instrument (for example, prepayment options) but does not consider future credit losses. The calculation includes all fees and points paid or received between parties to the contract that are an integral part of the effective interest rate, transaction costs and all other premiums or discounts.

When loans or debts are classified as non-performing or impaired, related interest income are not recognized but rather, are carried off balance sheet in statistical records and are recognized as revenues on the cash basis as follows:

- 1- When collected and after recovery of all arrears for retail loans, personal loans, real estate loans for personal housing and loans to small business.
- 2- For corporate loans, interest income is also recognized on the cash basis, according to which interest earned during the periods subsequent to reschedule agreements does not start to accrete on the loan principal until the Bank collects 25% of the rescheduled installments and after payments of the installments continue to be regular for at least one year. if the customer is always paying at his due dates the interest calculated is added to the loan balance which makes revenues (interest on rescheduling without deficits) without interests aside before rescheduling which is avoiding revenues except after paying all the loan balance in the balance sheet before rescheduling.

2.9 Fees and commissions income

Fees and commissions charged by the Bank for servicing a loan are recognized as revenue as the services are provided. Recognition of such fees and commission in profit or loss ceases when a loan becomes non-performing or is impaired in which case fees and commission income is rather marginalized and carried off the balance sheet. Recognition of such fees and commissions as revenues continues on the cash basis when the relevant interest income on the financial instrument is recognized since they are generally treated as an adjustment to the effective interest rate on the financial asset.

If it is probable that the Bank will enter into a specific lending arrangement, the commitment fee received is regarded as compensation for an ongoing involvement with the acquisition of a financial instrument and, together with the related transaction costs, is deferred and recognized as an adjustment to the effective interest rate. If the commitment expires without the Bank making the loan, the fee is recognized as revenue on expiry. A syndication fee received by the Bank that arranges a loan and retains no part of the loan package for itself (or retains a part at the same effective interest rate for comparable risk as other participants) is compensation for the service of syndication. Such a fee is recognized as revenue when the syndication has been completed.

Fees and commissions resulting from direct negotiations or participation in such negotiations for the benefit of or on behalf of another party, such as those earned on the allotment of shares or other financial assets to a client or acquisition or disposal of entities for a client, are recognized as revenue when the specific transaction has been completed.

Administrative and other services fees are recognized as income on a time proportionate basis over the lifetime of the service.

Fees charged for financial planning services and custodian services provided over long periods are recognized as income over the period during which the service is rendered.



2.10 Dividend income

Dividends are recognized in the income statement when the bank's right to receive payment is established.

2.11 Purchase and resale agreements, sale and repurchase agreements

The financial instruments sold, subject to repurchase agreements, are reported as additions to the balance of treasury bills and other governmental notes in the assets side at the balance sheet, whereas the liability (purchase and resale agreement) is reported in the balance sheet as a deduction therefrom. Difference between the sale price and repurchase price is recognized as a return throughout the period of the arrangement using the effective interest rate method.

2.12 Impairment of financial assets

(a) Assets carried at amortized cost

The Bank assesses at each balance sheet date whether there is objective evidence that a financial asset or group of financial assets is impaired. A financial asset or a group of financial assets is impaired and impairment losses are incurred only if there is objective evidence of impairment as a result of one or more events that occurred after the initial recognition of the asset (a 'loss event') and that loss event (or events) has an impact on the estimated future cash flows of the financial asset or group of financial assets that can be reliably estimated. The criteria that the Bank uses to determine that there is objective evidence of an impairment loss include:

- Cash flow difficulties experienced by the borrower (for example, equity ratio, net income percentage of sales);
- Breach of loan covenants or conditions;
- Initiation of bankruptcy proceedings;
- Deterioration of the borrower's competitive position;
- The Bank for reasons of economic or legal financial difficulties of the borrower by granting concessions may not agree with the Bank granted in normal circumstances;
- Deterioration in the value of collateral; and
- Downgrading below investment grade level.

The objective evidence of impairment loss for group of financial assets is the clear data indicate to a decline can be measured in future cash flows expected from this group since its initial recognition, although not possible to determine the decrease of each asset separately, for example increasing the number of failures in payment for One of the banking products.

The estimated period between a losses occurring and its identification is determined by local management for each identified portfolio. In general, the periods used vary between three months and 12 months.

The Bank first assesses whether objective evidence of impairment exists individually for financial assets that are individually significant, and individually or collectively for financial assets that are not individually significant and in this field the following are considered.

- If the Bank determines that no objective evidence of impairment exists for an individually assessed financial asset, whether significant or not, it includes the asset in a group of financial assets with similar credit risk characteristics and collectively assesses them for impairment according to historical default ratios.
- Assets that are individually assessed for impairment and for which an impairment loss is or continues to be recognized are not included in a collective assessment of impairment.
- If no impairment losses result from the previous assessment of impairment in this case the asset included in a collective assessment of impairment.

The amount of the loss is measured as the difference between the asset's carrying amount and the present value of estimated future cash flows (excluding future credit losses that have not been incurred) discounted at the financial asset's original effective interest rate. The carrying amount of the asset is reduced through the use of an allowance account and the amount of the loss is recognized in the income statement.

If a loan has a variable interest rate, the discount rate for measuring any impairment loss is the current effective interest rate determined under the contract when there is objective evidence for asset impairment. As a practical

Notes to the Consolidated Financial Statements For the period ended 31 March 2024



expedient, the Bank may measure impairment on the basis of an instrument's fair value using an observable market price. The calculation of the present value of the estimated future cash flows of a collateralized financial asset reflects the cash flows that may result from foreclosure less costs for obtaining and selling the collateral, whether or not foreclosure is probable.

For the purposes of a collective evaluation of impairment, financial assets are grouped on the basis of similar credit risk characteristics (i.e., on the basis of the Group's grading process that considers asset type, industry, geographical location, collateral type, past-due status and other relevant factors). Those characteristics are relevant to the estimation of future cash flows for groups of such assets by being indicative of the debtors' ability to pay all amounts due according to the contractual terms of the assets being evaluated.

For the purposes of evaluation of impairment for a group of a financial assets according to historical default ratios future cash flows in a group of financial assets that are collectively evaluated for impairment are estimated on the basis of the contractual cash flows of the assets in the Bank and historical loss experience for assets with credit risk characteristics similar to those in the Bank. Historical loss experience is adjusted on the basis of current observable data to reflect the effects of current conditions that did not affect the period on which the historical loss experience is based and to remove the effects of conditions in the historical period that do not currently exist.

Estimates of changes in future cash flows for groups of assets should reflect and be directionally consistent with changes in related observable data from period to period (for example, changes in unemployment rates, property prices, payment status, or other factors indicative of changes in the probability of losses in the Bank and their magnitude). The methodology and assumptions used for estimating future cash flows are reviewed regularly by the Bank.

The Bank assesses at each balance sheet date whether there is objective evidence that a financial asset or a group of financial assets classify at Fair value through OCI or by Amortized cost is impaired. In the case of equity investments classified at Fair value through OCI, a significant or prolonged decline in the fair value of the security below its cost is considered in determining whether the assets are impaired.

2.13Real Estate Investments

The real estate investments represent lands and buildings owned by the Bank In order to obtain rental returns or capital gains and therefore does not include real estate assets which the bank exercised its work through or those that have owned by the bank as settlement of debts. The accounting treatment is the same used with fixed assets.

2.14 Intangible assets

2.14.1 Software

Expenditure on upgrade and maintenance of computer programs is recognized as an expense in the income Statement in the period in which it is incurred. Expenditures directly incurred in connection with specific software are recognized as intangible assets if they are controlled by the bank and when it is probable that they will generate future economic benefits that exceed its cost within more than one year. Direct costs include the will generate future economic benefits that exceed its cost within more than one year. Direct costs include the cost of the staff involved in upgrading the software in addition to a reasonable portion of relative overheads. Upgrade costs are recognized and added to the original cost of the software when it is likely that such costs will increase the efficiency or enhance the performance of the computers software beyond its original specification Cost of computer software recognized as an asset shall be amortized over the period of expected benefits which shall not exceed three years.

2.14.2 Other intangible assets

Other intangible assets represent intangible assets other than software programs (they include but not limited to trademark, licenses, and benefits of rental contracts). The other intangible assets are recorded at their acquisition cost and are amortized on the straight-line method or based on economic benefits expected from these assets over their estimated useful life (ranging from 33.33% to 100%) Concerning the assets which do not have a finite

Notes to the Consolidated Financial Statements For the period ended 31 March 2024



useful life, they are not subject to amortization they are annually assessed for impairment, while value of impairment (if any) is charged to the income statement.

2.15Fixed Assets

Lands and buildings are mainly represented in head office, branches and offices premises. All fixed assets are disclosed at historical cost less accumulated depreciation and impairment losses. The historical cost includes expenditures that are directly attributable to the acquisitions of the fixed assets' items.

Subsequent costs are included in the assets carrying amount or recognized separately, as appropriate, only when it is probable that future economic benefits associated with the item will flow to the Bank and the cost of the item can be measured reliably. Repairs and maintenance expenses are recognized in profit or loss within "other operating costs" line item during the financial period in which they are incurred.

Land is not depreciated. Depreciation of other fixed assets is calculated using the straight-line method to allocate their cost to their residual values over their estimated useful lives, as follows:

Premises and constructions 40 years Fixtures and air conditions 5-10 years Safes 20 years Copiers and fax 8 years Vehicles and means of transportation 5 years Electric appliances 10 years Mobile phones 3 years Computers 3 years **Furniture** 10 years

The residual value and useful lives of the fixed assets are reviewed on the each balance sheet date and they are adjusted whenever it is necessary. Depreciated assets are reviewed for purposes of determining extent of impairment when an event or change in conditions occurs suggesting that the book value may not be recovered. Consequently, the book value of the asset is reduced immediately to the asset's net realizable value in case increasing the book value over the net realizable value.

The net realizable value represents the net selling value of the asset or its utilization value whichever is greater. Gains and losses from the disposal of fixed assets are determined by comparing the net proceeds at book value. Gains (losses) are included within other operating income (expenses) in the income statement.

2.16Other assets

This item includes other assets that were not classified under specific assets in the statement of financial position, such as accrued revenues, advance expenses, including taxes paid in excess (excluding tax liabilities), advance payments under the purchase account of fixed assets, and the deferred balance for the losses of the first day that were not It is depreciated after, the current and non-current assets that devolved to the bank in settlement of debts (after deducting the allowance for impairment losses), insurances, trusts, gold bars, commemorative coins, and accounts under settlement debit.

Most of the other assets are measured at cost, and if there is objective evidence of impairment losses in the value of those assets, then the value of the loss is measured for each asset separately by the difference between the asset's book value and its net selling value or the present value of the estimated future cash flows discounted at the current market rate for similar assets. Whichever is higher. The book value of the asset is reduced directly and the value of the loss is recognized in the income statement within the item of other operating income (expenses). If the impairment loss decreases in any subsequent period, and that decrease can be linked objectively to an event that occurred after the impairment loss was recognized, then the previously recognized impairment loss is returned to the income statement, provided that this cancellation does not result in a book value of the asset at the date of recovering the impairment losses that exceeds the value that the asset would have reached had the impairment loss not been recognized.



2.17 Impairment of non-financial assets

Assets that have an indefinite useful life are not subject to amortization and are tested annually for impairment. Assets that are subject to amortization are reviewed for impairment whenever events or changes in circumstances indicate that the carrying amount may not be recoverable. An impairment loss is recognized for the amount by which the asset's carrying amount exceeds its recoverable amount. The recoverable amount is the higher of an asset's fair value less costs to sell or value in use. For the purposes of assessing impairment, assets are grouped at the lowest levels for which there are separately identifiable cash flows (cash generating units). Non-financial assets that suffered impairment are reviewed for possible reversal of the impairment at each reporting date.

2.18Leases

(a) Being lessee

Lease payments made under operating leases, net of any discounts received from the lessor, are recognized in profit or loss on a straight-line basis over the term of the contract.

(b) Being lesser

Assets leased out under operating lease contracts are reported as part of the fixed assets in the balance sheet and are depreciated over the expected useful lives of the assets, on the same basis as other property assets. Lease rental income is recognized net of any discounts granted to the lessee, using the straight line method over the contract term.

2.19 Cash and cash equivalents

For the purposes of the cash flow statement, cash and cash equivalents comprise balances with less than three months' maturity from the date of acquisition, They include cash and balances due from Central Bank of Egypt (other than those under the mandatory reserve), balances due from banks, treasury bills and other governmental notes.

2.20 Other Provisions

Provisions for restructuring costs and legal claims are recognized when: the Bank has a present legal or constructive obligation as a result of past events; it is more likely than not that an outflow of resources will be required to settle the obligation; and the amount has been reliably estimated.

Where there are a number of similar obligations, the likelihood that an outflow will be required in settlement is determined by considering the class of obligations as a whole. A provision is recognized even if the likelihood of an outflow with respect to any one item included in the same class of obligations may be small. Provisions which negated the purpose of wholly or partly repaid within the item other operating income (expense).

Provisions are measured at the present value of the expenditures expected to be required to settle the obligation which become due after one year from the financial statement date using appropriate rate for the due date (without being affected by effective tax rate) which reflect time value of money, and if the due date is less than one year we calculate the estimated value of obligation but if it have significant impact then it calculated using the present value.

2.21Financial Guarantees Contracts

A financial guarantee contract is a contract issued by the bank as security for loans or debit current accounts due from its clients to other entities that requires the bank to make specified payments to reimburse the holder for a loss it incurs because a specified debtor fails to make payment when due in accordance with the original or modified terms of a debt instrument. These financial guarantees are presented to the banks, corporations and other entities on behalf of the bank's clients. When a financial guarantee is recognized initially, the Bank shall measure it at its fair value that is directly attributable to the issue of such financial guarantee.

The amount initially recognized less, when appropriate, cumulative amortization of security fees recognized in the income statement using the straight-line method over the term of the guarantee and The best estimate for the payments required to settle any financial obligation resulting from the financial guarantee at the balance sheet date Such estimates are made based on experience in similar transactions and historical losses as supported by management judgment. Any increase in the obligations resulting from the financial guarantee, shall be recognized within other operating income (costs) in the income statement.



2.22 Employees' benefits

2.21.1 Pension obligations

The bank has employees insurance fund, it was founded at the first of July 2000 under the law of 54 for the year 1975 and its executive regulations for the purpose of granting insurance and compensation benefits for the members. This fund rules and modifications are applied to all the bank staff in the head office and its branches in Arab Republic of Egypt.

The Bank is committed to lead to the fund monthly and annual subscriptions in accordance with the Rules of the Fund and its amendments, and there are no obligations to the bank following the payment of additional contributions. Contributions are recognized in expenses of employee benefits when due. The recognition of contributions paid in advance as an asset to the extent that its payment to the reduction of future payments or cash refund.

2.21.2 Post-employment benefits – Health Care

The bank provides health care benefits to retirees after the end of service, and the entitlement to these benefits is usually conditional on the worker remaining in service until retirement age and completion of a minimum service period. The health care commitment is accounted for as defined contribution schemes.

2.23Income taxes

Income tax on the profit or loss for the year includes each of year tax and deferred tax and is recognized in the income statement except for income tax relating to items of equity that are recognized directly in equity. Income tax is recognized based on net taxable profit using the tax rates applicable at the date of the balance sheet in addition to tax adjustments for previous years.

Deferred taxes arising from temporary time differences between the book value of assets and liabilities are recognized in accordance with the principles of accounting and value according to the foundations of the tax, this is determining the value of deferred tax on the expected manner to realize or settle the values of assets and liabilities, using tax rates applicable at the date of the balance sheet.

Deferred tax assets of the Bank recognized when there is likely to be possible to achieve profits subject to tax in the future to be possible through to use that asset, and is reducing the value of deferred tax assets with part of that will not come from tax benefit expected during the following years, that in the case of expected high benefit tax, deferred tax assets will increase within the limits of the above reduced.

2.24Borrowing

Borrowing is recognized initially at fair value net of transaction costs incurred. Borrowings are subsequently stated at amortized cost, any difference between proceeds net of transaction costs and the redemption value is recognized in the income statement over the period of the borrowings using the effective interest method.

2.25 Capital

2.25.1 Capital issuance cost

Cost of issuance of new shares, issuance of shares to effect an acquisition, or issue of share options, net of tax benefits, are reported a deduction from equity.

2.25.2 Dividends

Dividends are recognized when the general assembly of shareholders approves them. Dividends include the employees' profit share and the board of directors' remuneration as prescribed by the Bank's articles of association and the corporate law.



2.25.3 <u>Treasury shares</u>

in case of purchasing treasury stocks the purchased amount is deducted from shareholders' equity till its cancellation and in case of selling or reissuing these stocks all collected amounts will be added to shareholders' equity.

2.26 Trust activities

The bank practices trust activities that result in ownerships or management of assets on behalf of individuals, trusts, and retirement benefit plans. These assets and related income are excluded from the bank's separate financial statements, as they are assets not owned by the bank.

2.27 Comparatives figures

Comparative figures are reclassified, where necessary, to conform with changes in the current year presentation.

3. Financial risk management

The Bank's activities expose it to a variety of financial risks and those activities involve the analysis, evaluation, acceptance and management of some degree of risk or combination of risks. Taking risk is core to the financial business, and the operational risks are an inevitable consequence of being in business. The Bank's aim is therefore to achieve an appropriate balance between risk and return and minimize potential adverse effects on the Bank's financial performance. And the most important types of financial risks are credit risk, market risk, liquidity risk and other operating risks. Also market risk includes exchange rate risk, rate of return risk and other prices risks.

The Bank's risk management policies are designed to identify and analyses these risks, to set appropriate risk limits and controls, and to monitor the risks and adherence to limits by means of reliable and up-to-date information systems. The Bank regularly reviews its risk management policies and systems to reflect changes in markets, products and emerging best practice.

Risk management is carried out by a risk department under policies approved by the Board of Directors. Bank Treasury identifies, evaluates and hedges financial risks in close co-operation with the Bank's operating units. The Board provides written principles for overall risk management, as well as written policies covering specific areas, such as foreign exchange risk, interest rate risk, credit risk, use of derivative financial instruments and non-derivative financial instruments. In addition, credit risk management is responsible for the independent review of risk management and the control environment.

3.1 Credit risk

The Bank takes on exposure to credit risk, which is the risk that counterparty will cause a financial loss for the Bank by failing to discharge an obligation. Management therefore carefully manages its exposure to credit risk. Credit exposures arise principally in loans and advances, debt securities and other bills. There is also credit risk in off-balance sheet financial arrangements such as loan commitments. The credit risk management and control are centralized in a credit risk management team in Bank Treasury and reported to the Board of Directors and head of each business unit regularly.

3.1.1 Credit risk measurement

(a) Loans and advances to banks and customers

To measure credit risk related to loans and advances extended to banks and customers, the bank examines the following three components:

- > Probability of default of the customer or others in fulfilling their contractual obligations.
- ➤ The current position and the likely expected future development from which the bank can conclude the balance exposed to default (Exposure at default).
- Loss given default.



The daily activities of the bank's business involves of measurement for credit risk which reflect the expected loss (The Expected Loss Model) required by the Basel Committee on Banking Supervision. The operating measures may interfere with the impairment charge according to the Egyptian Accounting Standard no. (26), which depends on losses realized at the balance sheet's date (realized losses models) and not on expected losses.

The Bank assesses the probability of default of individual counterparties using internal rating tools tailored to the various categories of counterparty. They have been developed internally and combine statistical analysis with credit officer judgment and are validated, where appropriate.

Clients of the Bank are segmented into four rating classes.

The Bank's rating scale, which is shown below, reflects the range of default probabilities defined for each rating class. This means that, in principle, exposures migrate between classes as the assessment of their probability of default changes. The rating tools are kept under review and upgraded as necessary. The Bank regularly validates the performance of the rating and their predictive power with regard to default events.

Bank's internal ratings scale:

Bank's internal ratings scale Bank's rating Description of the grade

1 Performing loans 2 Regular watching 3

Watch list

4 Nonperforming loans

And the loans expose to default depend on the banks expectation for the outstanding amounts when default

example, as for a loan position is the nominal value while for commitments the bank enlists all already drawn amounts besides these amounts expected to be withdrawn until the date of default, if it happens.

Loss given default or loss severity represents the Bank expectation of the extent of loss on a claim should default occur. It is expressed as percentage loss per unit of exposure and typically varies by type of counterparty, type and seniority of claim and availability of collateral or other credit mitigation.

(b) Debt instruments and treasury and other governmental notes

For debt instruments and treasury bills and other governmental notes, external rating and if this rating is not available, then other ways similar to those used with the credit customers are uses. The investments in those securities and bills are viewed as a way to gain a better credit quality mapping and maintain a readily available source to meet the funding requirement at the same time.

Risk limit control and mitigation policies 3.1.2

The bank manages, limits and controls concentrations of credit risk wherever they are identified – in particular, to individual counterparties and banks, and to industries and countries.

The Bank structures the levels of credit risk it undertakes by placing limits on the amount of risk accepted in relation to one borrower, or groups of borrowers, and to geographical and industry segments. Such risks are monitored on a revolving basis and subject to an annual or more frequent review, when considered necessary. Limits on the level of credit risk by individual, counterparties, product, and industry sector and by country are approved quarterly by the Board of Directors.

The exposure to any one borrower including banks and brokers is further restricted by sub-limits covering onand off-balance sheet exposures, and daily delivery risk limits in relation to trading items such as forward foreign exchange contracts. Actual exposures against limits are monitored daily.

Exposure to credit risk is also managed through regular analysis of the ability of borrowers and potential borrowers to meet interest and capital repayment obligations and by changing these lending limits where appropriate.



Some other specific control and mitigation measures are outlined below:

(a) Collateral

The bank employs a range of policies and practices to mitigate credit risk. The most traditional of these is the taking of security for funds advances, which is common practice. The bank implements guidelines on the acceptability of specific classes of collateral or credit risk mitigation. The principal collateral types for loans and advances are:

- Mortgages over residential properties;
- Mortgage business assets such as premises, and inventory;
- Mortgage financial instruments such as debt securities and equities.

Longer-term finance and lending to corporate entities are generally secured; revolving individual credit facilities are generally unsecured. In addition, in order to minimize the credit loss the bank will seek

additional collateral from the counterparty as soon as impairment indicators are noticed for the relevant individual loans and advances.

Collateral held as security for financial assets other than loans and advances is determined by the nature of the instrument. Debt securities, treasury and other governmental securities are generally unsecured, with the exception of asset-backed securities and similar instruments, which are secured by portfolios of financial instruments.

(b) **Derivatives**

The bank maintains strict control limits on net open derivative positions (i.e., the difference between purchase and sale contracts), by both amount and term. At any one time, the amount subject to credit risk is limited to the current fair value of instruments that are favorable to the bank (i.e., assets where their fair value is positive), which in relation to derivatives is only a small fraction of the contract, or notional values used to express the volume of instruments outstanding. This credit risk exposure is managed as part of the overall lending limits with customers, together with potential exposures from market movements. Collateral or other security is not usually obtained for credit risk exposures on these instruments, except where the bank requires margin deposits from counterparties.

Settlement risk arises in any situation where a payment in cash, securities or equities is made in the expectation of a corresponding receipt in cash, securities or equities. Daily settlement limits are established for each counterparty to cover the aggregate of all settlement risk arising from the Bank market transactions on any single day.

(c) Master netting arrangements

The bank further restricts its exposure to credit losses by entering into master netting arrangements with counterparties with which it undertakes a significant volume of transactions. Master netting arrangements do not generally result in an offset of balance sheet assets and liabilities, as transactions are usually settled on a gross basis. However, the credit risk associated with favorable contracts is reduced by a master netting arrangement to the extent that if a default occurs, all amounts with the counterparty are terminated and settled on a net basis. The Bank overall exposure to credit risk on derivative instruments subject to master netting arrangements can change substantially within a short period, as it is affected by each transaction subject to the arrangement.

(d) Credit-related commitments

The primary purpose of these instruments is to ensure that funds are available to a customer as required. Guarantees and standby letters of credit carry the same credit risk as loans. Documentary and commercial letters of credit – which are written undertakings by the Bank on behalf of a customer authorizing a third party to draw drafts on the Bank up to a stipulated amount under specific terms and conditions – are collateralized by the underlying shipments of goods to which they relate and therefore carry less risk than a direct loan.

Commitments to extend credit represent unused portions of authorizations to extend credit in the form of loans, guarantees or letters of credit. With respect to credit risk on commitments to extend credit, the Bank is



potentially exposed to loss in an amount equal to the total unused commitments. However, the likely amount of loss is less than the total unused commitments, as most commitments to extend credit are contingent upon customers maintaining specific credit standards. The Bank monitors the term to maturity of credit commitments because longer-term commitments generally have a greater degree of credit risk than shorter-term commitments.

3.1.3 **Impairment and provisioning policies**

The internal rating systems described in Note 3.1.1 focus more on credit-quality mapping from the inception of the lending and investment activities.

In contrast, impairment provisions are recognized for financial reporting purposes only for losses that have been incurred at the balance sheet date based on objective evidence of impairment Due to the different methodologies applied, the amount of incurred credit losses provided for in the financial statements are usually lower than the amount determined from the expected loss model that is used for internal operational management and CBE regulation purposes.

The impairment provision shown in the balance sheet at the year-end is derived from each of the four internal rating grades. However, the majority of the impairment provision comes from the bottom two grads. The table below shows the percentage of the Bank's in balance sheet items relating to loans and advances and the associated impairment provision for each of the Bank's internal rating categories:

Bank's rating
loans Performing
Regular watching
list watch
Non-performing loans

Ma	arch 31,2024	Dec 31,2023		
Loans and advances	ECL provisions	Loans and advances	ECL provisions	
81.83%	23.10%	82.75%	22.68%	
14.80%	25.76%	14.54%	28.10%	
0.99%	2.30%	0.35%	3.34%	
2.38%	48.84%	2.36%	45.88	
100%	100%	100%	100%	

The internal rating tools assists management to determine whether objective evidence of impairment exists under EAS 26, based on the following criteria set out by the Bank:

- Cash flow difficulties experienced by the borrower
- Breach of loan covenants or conditions
- Initiation of bankruptcy proceedings
- Deterioration of the borrower's competitive position
- Bank granted concessions may not be approved under normal circumstances, for economic, legal reasons, or financial difficulties facing the borrower
- Deterioration in the value of collateral
- Deterioration in the credit situation

The Bank's policy requires the review of all financial assets that are above materiality thresholds at least annually or more regularly when individual circumstances require. Impairment allowances on individually assessed accounts are determined by an evaluation of the incurred loss at balance-sheet date on a case-by-case basis, and are applied to all individually significant accounts. The assessment normally encompasses collateral held (including re-confirmation of its enforceability) and the anticipated receipts for that individual account. Collectively assessed impairment allowances are provided portfolios of homogenous assets by using the available historical experience, experienced judgment and statistical techniques.



3.1.4 Pattern of measuring the general banking risk

In addition to the four categories of measuring credit worthiness discussed in disclosure 3.1.1.a the management makes small groups more detailed according to the CBE rules. Assets facing credit risk are classified to detailed conditions relying greatly on customer's information, activities, financial position and his regular payments to his debts.

The bank calculates the provisions needed for assets impairment in addition to credit regulations according to special percentages determined by CBE.

In the case of increase of impairment loss provision needed according to CBE than that for purposes of making the financial statements according to the EAS, the general banking risk reserve is included in owners' equity deducted from the retained earning with this increase, this reserve is modified with periodic basis with the increase and decrease, which equals the increase in provisions and this reserve is not distributed.

With CBE ratings and rates of provisions needed for assets impairment related to credit risk.

First: institutional worthiness:

CBE Rating	Description	Provision %	Internal Rating	Internal Description
1	Low Risk	0	1	Performing loans
2	Average Risk	1%	1	Performing loans
3	Satisfactory Risk	1%	1	Performing loans
4	Reasonable Risk	2%	1	Performing loans
5	Acceptable Risk	2%	1	Performing loans
6	Marginally Acceptable risk	3%	2	Regular watching
7	Watch list	5%	3	Watch list
8	Substandard	20%	4	Non-performing loans
9	Doubtful	50%	4	Non-performing loans
10	Bad Debt	100%	4	Non-performing loans

Second: Classification of small loans according to economic activities:

Terms of classification	Performing loans	Non-performing loans			
Terms of classification	1 error ming toans	Substandard	Doubtful	Bad Debt	
payment period Delayed		6Months	9Months	12Months	
Provision	%3	%20	%50	%100	



5.1.3 Maximum exposure to credit risk before collateral held

Cash and due from Central Bank of Egypt March 31,2024 EGP Thousands EGP Thousands EGP Thousands Less: Expected Credit losses (23,491) (14,487) Due from banks 33,570,749 20,723,019 Less: Expected Credit losses (234) (156) Financial Assets at Fair value through P&L: Debt instruments 460,349 156,155 Ioans and advances to customers: 1 204,977 374,017 Credit cards 207,068 169,734 Personal loans 7,492,557 6,332,254 Mortgages 929,814 837,564 Corporate: 0verdraft 34,804,808 29,566,745 Direct loans 10,398,654 9,583,148 Syndicated loans 10,398,654 9,583,148 Less:Interest in suspense (136,451) (151,582) Less:Expected Credit losses (2,275,286) (2,108,574) Loans and advances to Banks 1,089,478 732,630 Less:Expected Credit losses (52,642) (40,854) Drivatives 283 4,211 Financial Investments: at Fair val	- Balance sheet items exposed to credit risks		
Less:Expected Credit losses Due from banks Less:Expected Credit losses Financial Assets at Fair value through P&L: Debt instruments Less:Expected Credit losses Financial Assets at Fair value through P&L: Debt instruments Less:Expected Credit losses Individual: Overdraft Credit cards Personal loans Mortgages Corporate: Overdraft Syndicated loans Less:interest in suspense Less:Expected Credit losses Less:Expected Credit losses Drivatives Financial Investments: at Fair value through OCI & Amortized cost Utages (23,491) (14,487) 20,723,019 20,723,019 166,0349 156,155 167,155 168,349 169,734 169,734 169,734 169,734 169,734 169,734 169,734 174,92,557 174,92,557 174,92,557 174,92,557 175,932,254 175,549 17	•		
Due from banks 33,570,749 20,723,019	Cash and due from Central Bank of Egypt	8,829,840	9,199,230
Less:Expected Credit losses (234) (156) Financial Assets at Fair value through P&L : Debt instruments loans and advances to customers: Individual: Overdraft Credit cards Personal loans Mortgages Corporate: Overdraft Direct loans Syndicated loans Less:Expected Credit losses Less:Expected Credit losses Dirivatives Financial Investments: at Fair value through OCI & Amortized cost Other assets (Accrued Revenue) (234) (156) (204,977 (374,017 (40,974) (40,97	Less:Expected Credit losses	(23,491)	(14,487)
Financial Assets at Fair value through P&L : Debt instruments 156,155	Due from banks	33,570,749	20,723,019
Individual: Overdraft	Less:Expected Credit losses	(234)	(156)
Individual: 204,977 374,017 Credit cards 207,068 169,734 Personal loans 7,492,557 6,332,254 Mortgages 929,814 837,564 Corporate: 0verdraft 34,804,808 29,566,745 Direct loans 10,398,654 9,583,148 Syndicated loans 10,398,654 9,583,148 Less:interest in suspense (136,451) (151,582) Less:Expected Credit losses (2,275,286) (2,108,574) Loans and advances to Banks 1,089,478 732,630 Less:Expected Credit losses (52,642) (40,854) Drivatives 283 4,211 Financial Investments: at Fair value through OCI & Amortized cost 30,204,084 28,738,061 Less:Expected Credit losses (26,628) (13,390) Other assets (Accrued Revenue) 996,015 872,244	Financial Assets at Fair value through P&L: Debt instruments	460,349	156,155
Overdraft 204,977 374,017 Credit cards 207,068 169,734 Personal loans 7,492,557 6,332,254 Mortgages 929,814 837,564 Corporate:	loans and advances to customers:		
Credit cards 207,068 169,734 Personal loans 7,492,557 6,332,254 Mortgages 929,814 837,564 Corporate:	Individual:		
Personal loans Personal loans 7,492,557 6,332,254 Mortgages 929,814 837,564 Corporate: Overdraft Overdraft Direct loans Syndicated loans Less:interest in suspense Less:Expected Credit losses (52,642) Drivatives Financial Investments: at Fair value through OCI & Amortized cost Less:Expected Credit losses (26,628) Other assets (Accrued Revenue)	Overdraft	204,977	374,017
Mortgages 929,814 837,564 Corporate: Overdraft 34,804,808 29,566,745 Direct loans 10,398,654 9,583,148 Syndicated loans 9,081,588 7,529,938 Less:interest in suspense (136,451) (151,582) Less:Expected Credit losses (2,275,286) (2,108,574) Loans and advances to Banks 1,089,478 732,630 Less:Expected Credit losses (52,642) (40,854) Drivatives 283 4,211 Financial Investments: at Fair value through OCI & Amortized cost 30,204,084 28,738,061 Less:Expected Credit losses (26,628) (13,390) Other assets (Accrued Revenue) 996,015 872,244	Credit cards	207,068	169,734
Corporate: Overdraft 34,804,808 29,566,745 Direct loans 10,398,654 9,583,148 Syndicated loans 9,081,588 7,529,938 Less:interest in suspense (136,451) (151,582) Less:Expected Credit losses (2,275,286) (2,108,574) Loans and advances to Banks 1,089,478 732,630 Less:Expected Credit losses (52,642) (40,854) Drivatives 283 4,211 Financial Investments: at Fair value through OCI & Amortized cost 30,204,084 28,738,061 Less:Expected Credit losses (26,628) (13,390) Other assets (Accrued Revenue) 996,015 872,244	Personal loans	7,492,557	6,332,254
Overdraft 34,804,808 29,566,745 Direct loans 10,398,654 9,583,148 Syndicated loans 9,081,588 7,529,938 Less:interest in suspense (136,451) (151,582) Less:Expected Credit losses (2,275,286) (2,108,574) Loans and advances to Banks 1,089,478 732,630 Less:Expected Credit losses (52,642) (40,854) Drivatives 283 4,211 Financial Investments: at Fair value through OCI & Amortized cost 30,204,084 28,738,061 Less:Expected Credit losses (26,628) (13,390) Other assets (Accrued Revenue) 996,015 872,244	Mortgages	929,814	837,564
Overdraft 10,398,654 9,583,148 Syndicated loans 9,081,588 7,529,938 Less:interest in suspense (136,451) (151,582) Less:Expected Credit losses (2,275,286) (2,108,574) Loans and advances to Banks 1,089,478 732,630 Less:Expected Credit losses (52,642) (40,854) Drivatives 283 4,211 Financial Investments: at Fair value through OCI & Amortized cost 30,204,084 28,738,061 Less:Expected Credit losses (26,628) (13,390) Other assets (Accrued Revenue) 996,015 872,244	Corporate:		
Syndicated loans 9,081,588 7,529,938 Less:interest in suspense (136,451) (151,582) Less:Expected Credit losses (2,275,286) (2,108,574) Loans and advances to Banks 1,089,478 732,630 Less:Expected Credit losses (52,642) (40,854) Drivatives 283 4,211 Financial Investments: at Fair value through OCI & Amortized cost 30,204,084 28,738,061 Less:Expected Credit losses (26,628) (13,390) Other assets (Accrued Revenue) 996,015 872,244	Overdraft	34,804,808	29,566,745
Less:interest in suspense (136,451) (151,582) Less:Expected Credit losses (2,275,286) (2,108,574) Loans and advances to Banks 1,089,478 732,630 Less:Expected Credit losses (52,642) (40,854) Drivatives 283 4,211 Financial Investments: at Fair value through OCI & Amortized cost 30,204,084 28,738,061 Less:Expected Credit losses (26,628) (13,390) Other assets (Accrued Revenue) 996,015 872,244	Direct loans	10,398,654	9,583,148
Less: Expected Credit losses (2,275,286) (2,108,574) Loans and advances to Banks 1,089,478 732,630 Less: Expected Credit losses (52,642) (40,854) Drivatives 283 4,211 Financial Investments: at Fair value through OCI & Amortized cost 30,204,084 28,738,061 Less: Expected Credit losses (26,628) (13,390) Other assets (Accrued Revenue) 996,015 872,244	Syndicated loans	9,081,588	7,529,938
Loans and advances to Banks Less:Expected Credit losses Less:Expected Credit losses Drivatives Financial Investments: at Fair value through OCI & Amortized cost Less:Expected Credit losses (26,628) Other assets (Accrued Revenue) 1,089,478 732,630 (40,854) 283 4,211 28,738,061 (13,390) 872,244	Less:interest in suspense	(136,451)	(151,582)
Less:Expected Credit losses Drivatives Financial Investments: at Fair value through OCI & Amortized cost Less:Expected Credit losses (52,642) (40,854) 4,211 Financial Investments: at Fair value through OCI & Amortized cost 30,204,084 28,738,061 Less:Expected Credit losses (26,628) (13,390) Other assets (Accrued Revenue)	Less:Expected Credit losses	(2,275,286)	(2,108,574)
Drivatives Financial Investments: at Fair value through OCI & Amortized cost Less:Expected Credit losses Other assets (Accrued Revenue) 283 4,211 287,738,061 287,244	Loans and advances to Banks	1,089,478	732,630
Financial Investments: at Fair value through OCI & Amortized cost Less:Expected Credit losses Other assets (Accrued Revenue) 28,738,061 (26,628) (13,390) 872,244	Less:Expected Credit losses	(52,642)	(40,854)
Less: Expected Credit losses (26,628) (13,390) Other assets (Accrued Revenue) 996,015 872,244	Drivatives	283	4,211
Other assets (Accrued Revenue) 996,015 872,244	Financial Investments: at Fair value through OCI & Amortized cost	30,204,084	28,738,061
Other assets (Accrued Revenue)	Less:Expected Credit losses	(26,628)	(13,390)
Total 135,755,532 112,489,908	Other assets (Accrued Revenue)	996,015	872,244
	Total	135,755,532	112,489,908

For External Use - 29 -



Off Balance sheet items exposed to credit risk

March 31,2024	Dec. 31,2023
EGP Thousands	EGP Thousands
15,406,413	14,595,795
4,013,495	2,670,651
4,863,478	2,767,794
523,810	967,846
(4,412,370)	(4,038,375)
20,394,826	16,963,712
2,893,413	2,821,794
23,288,239	19,785,506
	EGP Thousands 15,406,413 4,013,495 4,863,478 523,810 (4,412,370) 20,394,826 2,893,413

3.1.6	Loans and advances	March 31,2024	Dec. 31,2023
		EGP Thousands	EGP Thousands
	Neither have arrears nor impaired	60,992,313	52,575,316
	Have arrears but not impaired	619,449	527,812
	subject to impairment	1,507,703	1,290,273
	Total	63,119,466	54,393,400
	Less:interest in suspense	(136,451)	(151,582)
	Less:Expected Credit losses	(2,275,286)	(2,108,574)
	Net	60,707,729	52,133,245

For External Use - 30 -



Loans and advances neither have arrears nor impaired

The credit quality of loans and Advances that do not have arrears and which are not subject to impairment is assessed by reference to the bank's internal rating.

March 31,2024 EGP Thousands

		Re	etail			Corporate		
Rating	Overdrafts	Credit cards	Personal loan	Mortgage	Overdrafts	Direct loan	Syndicated loan	Total loans and advancesto customers
Performing loans	204,977	171,444	6,945,663	907,857	28,518,036	8,267,970	6,113,922	51,129,869
Regular watching	-	-	-	-	4,870,070	2,102,170	2,890,205	9,862,444
Total	204,977	171,444	6,945,663	907,857	33,388,106	10,370,140	9,004,126	60,992,313

EGP Thousands

Dec. 31,2023		Re	tail			Corporate		
Rating	Overdrafts	Credit cards	Personal loan	Mortgage	Overdrafts	Direct loan	Syndicated loan	Total loans and advancesto customers
Performing loans	374,017	145,756	5,909,082	822,902	25,139,099	7,537,532	4,691,406	44,619,794
Regular watching	-	-	-	-	3,243,658	1,898,355	2,813,509	7,955,522
Total	374,017	145,756	5,909,082	822,902	28,382,757	9,435,888	7,504,914	52,575,316



Loans and advances have arrears but are not subject to impairment

These are loans and facilities with past-due installments but are not subject to impairment, unless Information has otherwise indicated. Loans and facilities to customers which have arrears but are not subject to impairment are analyzed below:

March 31,2024						EGP Thousands		
	Retail							
Rating	Credit cards	Personal loan	Mortgage	Direct loan	Syndicated loan	Total loans and advancesto customers		
Arrears up to 30 days	26,086	261,533	13,126	58,158	63,985	422,888		
Arrears from 31 to 90 days	5,939	162,904	7,371	6,871	13,475	196,562		
Total	32,025	424,437	20,497	65,029	77,461	619,449		

				EGP 7	Thousands	
	Retail		Cor	Corporate		
Credit cards	Personal loan	Mortgage	Direct loan	Syndicated loan	Total loans and advancesto customers	
15,252	218,467	7,235	24,344	6,884	272,181	
5,951	97,840	7,350	126,349	18,139	255,630	
21,203	316,307	14,585	150,693	25,023	527,812	
	15,252 5,951	Credit cards Personal loan 15,252 218,467 5,951 97,840	Credit cards Personal loan Mortgage 15,252 218,467 7,235 5,951 97,840 7,350	Credit cards Personal loan Mortgage Direct loan 15,252 218,467 7,235 24,344 5,951 97,840 7,350 126,349	Credit cards Personal loan Mortgage Direct loan Syndicated loan 15,252 218,467 7,235 24,344 6,884 5,951 97,840 7,350 126,349 18,139	



Loans and Advances which are individually impaired

Loans and advances individually assessed without taking into consideration cash flows from guarantees are totaled EGP Thousands 1,507,703 on March 31, 2024 compared to EGP Thousands 1,290,273 on Dec 31,2023, The total fair value of the guarantees amounted to 207,139 thousand pounds

The breakdown of the gross amount of individually impaired loans and advances held by the Bank, are as follows:

March 31,2024

,						EGP Thousands
		Retail		Corp	orate	
Rating	Credit cards	Personal loan	Mortgage	Overdrafts	Direct loan	Total loans and advancesto customers
Loans which are individually impaired	3,599	122,457	1,460	1,162,587	217,600	1,507,703
Total	3,599	122,457	1,460	1,162,587	217,600	1,507,703
Dec. 31,2023		Retail		Corp	orate	EGP Thousands
Dec. 31,2023 Rating	Credit cards	Retail Personal loan	Mortgage	Corp Overdrafts	orate Direct loan	EGP Thousands Total loans and advancesto customers
·			Mortgage 77	_		Total loans and advancesto
Rating	cards	Personal loan		Overdrafts	Direct loan	Total loans and advancesto customers

Notes to the Consolidated Financial Statements For the period ended March 31 2024



Restructured loans and Advances:

Restructuring activities include rescheduling arrangements, obligatory management programs, modification and deferral of payments. The application of restructuring policies are based on indicators or criteria of credit performance of the borrower that is based on the personal judgment of the management, indicate that payment will most likely continue

Restructuring is commonly applied to term loans, especially customer loans. Renegotiated loans totaled at the end of the Year

Renegotiated loans totaled at the end of March 31,2024:

Loans and advances to customerscorporates	March 31,2024
nouns and devances to eastomerseorporates	EGP Thousands
Direct loans	493,179

3.1.7 Government debt instruments, treasury bills and other governmental notes

The table below presents an analysis of Debt instruments, treasury bills and other governmental notes by rating agency at the end of the financial Year:

EGP Thousands

	March 31,2024	Dec. 31,2023	
Financial investments	Financial Investments	Financial Investments	
i munour myesements	Debt instruments	Debt instruments	
Rating B-	29,901,838	28,117,938	
Total	29,901,838	28,117,938	

For External Use - 34 -



EGP Thousands

7,091,342

(26,628)

996,015

135,755,532

3.1.8 Concentration of risks of financial assets exposed to credit risks

3.1.8.1 Geographical segments

The following table provides a breakdown of the gross amount of the most significant credit risk limits to which the bank is exposed at the end of the current reporting Year

	<u>Alex and Delta</u>			
	<u>Cairo</u>	<u>Sinai</u>	<u>Upper Egypt</u>	<u>Total</u>
Cash and due from Central Bank of Egypt	8,619,683	177,390	32,767	8,829,840
Less:Expected Credit losses	(23,491)	-	-	(23,491)
Due from banks	33,570,749	-	-	33,570,749
Less:Expected Credit losses	(234)	-	-	(234)
Financial Assets at Fair value through P&L	460,349			460,349
loans and advances to customers:				
Individual :				
Overdraft	131,660	54,628	18,689	204,977
Credit Cards	127,105	67,383	12,580	207,068
Personal loans	5,095,869	1,914,985	481,703	7,492,557
Mortgages	635,026	152,406	142,382	929,814
Corporate:				
Overdraft	27,035,327	7,439,079	330,402	34,804,808
Direct loans	7,788,310	2,117,673	492,671	10,398,654
Syndicated loans	8,397,024	322,308	362,256	9,081,588
Less:interest in suspense	(135,459)	(992)	-	(136,451)
Less:Expected Credit losses	(1,583,502)	(585,007)	(106,777)	(2,275,286)
Loans and advances to Banks	1,089,478	-	-	1,089,478
Less:Expected Credit losses	(52,641)	(1)	-	(52,642)
Financial Drivatives	283	-	-	283
Financial Investments: at Fair value through OCI				
Debt instruments	23,112,742	-	-	23,112,742

7,091,342

(26,628)

949,193

122,282,184

29,957

11,689,809

16,866

1,783,540

For External Use - 35 -

Financial Investments: Amortized cost

Total

Debt instruments

Less: Expected Credit losses

Other assets (Accrued Revenue)



3.1.8.2 Industry Segments

	<u>Government</u>	<u>Private</u>	External and Intrnational transactions	individuals and other activities	EGP Thousands
	<u>Sector</u>	<u>Sector</u>	Sector	<u>Sector</u>	<u>Total</u>
Cash and due from Central Bank of Egypt	8,829,840	-	-	-	8,829,840
Less:Expected Credit losses	(23,491)	-	-	-	(23,491)
Due from banks	27,539,577	162,745	5,868,427	-	33,570,749
Less:Expected Credit losses	(234)	-	-	-	(234)
Financial Assets at Fair value through P&L:Debt instruments	460,349	-	-	-	460,349
loans and advances to customers:					
Individual:					
Overdraft	-	-	-	204,977	204,977
Credit Cards	-	-	-	207,068	207,068
Personal loans	-	-	-	7,492,557	7,492,557
Mortgages	-	-	-	929,814	929,814
Corporate:					
Overdraft	762,408	33,420,842	-	621,558	34,804,808
Direct loans	-	9,861,098	-	537,556	10,398,654
Syndicated loans	5,453,536	3,628,052	-	-	9,081,588
Less:interest in suspense	-	(136,451)	-	-	(136,451)
Less:Expected Credit losses	(7,446)	(2,258,199)	-	(9,641)	(2,275,286)
Loans and advances to Banks	696,975	-	392,503	-	1,089,478
Less:Expected Credit losses	(20,100)	-	(32,542)	-	(52,642)
Financial Drivatives	283	-	-	-	283
Financial Investments: at Fair value through OCI					
Debt instruments	22,376,776	735,966	-	-	23,112,742
Less:Expected Credit losses	-	-	-	-	-
Financial Investments: Amortized cost					
Debt instruments	7,091,342	-	-	-	7,091,342
Less: Expected Credit losses	(26,628)	-	-	-	(26,628)
Other assets (Accrued Revenue)	326,911	12,546	-	656,559	996,015
Total	73,460,098	45,426,599	6,228,388	10,640,447	135,755,532

For External Use - 36 -

Notes to the Consolidated Financial Statements For the period ended March 31 2024



3.2 Market Risks

The bank is exposed to market risk represented in volatility in fair value or future cash flows resulted from changes in market prices. Market risk arise from the open positions of interest rates, currency rates and the equity instruments, the management of market risk resulted from trading, non-trading activities are centralized in the market risk department in the bank.

3.2.1 Foreign exchange rate volatility risk

The Bank is exposed to foreign exchange rate volatility risk in terms of the financial position and cash flows. The board of directors set limits for foreign exchange risk at the total value of positions at the end of the day and during the day when timely control is exercised.

3.2.2 Interest rate risk

The bank is exposed to impact of fluctuations in the levels of interest rates prevailing in the market that is the cash flow risk of interest rate represented in the volatility of future cash flow of a financial instrument due to change in the interest rate of the mentioned instrument. Whereas the interest rate is fair value risk is the risk of fluctuations in the value of the financial instrument due to changes in interest rates in the market

The interest margin may rise due to these changes but still the profits may decrease if unexpected movements occur The board of directors sets limits for the level of difference in the re-pricing of interest rate that the bank can maintain and Risk department in the bank daily monitors this

The following table summarizes the extent of the bank's exposure to the risk of fluctuations in interest rates that includes the book value of financial instruments divided based on the price of re-pricing dates or maturity dates whichever is sooner:

Liquidity Risk Management Process

The processes of liquidity risk control carried by Assets and Liabilities management department in the bank include the following:

The daily funding is managed by monitoring and controlling The future cash flows to ensure The ability to fulfill all obligations and requirements. This includes replenishment of funds AS they mature or is borrowed by customers.

The bank maintains an active presence in The global money markets to ensure achievement of This target.

Monitoring liquidity ratios compared to the internal requirements of the bank and the Central Bank of Egypt's requirements

Management of concentration and profile the debt maturities

Monitoring and reporting take the form of cash flow measurement and projections for the next day, week, and month respectively. The starting point for these projections is represented in the analysis of the contractual maturities of financial liabilities and expected collection dates of financial assets.

Assets and Liabilities management department controls the unmatched medium term assets management, the level and type of the unutilized portion of loans' commitments, the extent of utilizing debit current accounts advances and the impact of contingent liabilities such as letters of guarantees and letters of credit.

Financing approach

Liquidity resources are reviewed by a separate team from treasury department of the bank to provide a wide variety of currencies, geographical regions, resources, products, and maturities

Assets available to meet all liabilities and cover loan commitments include cash, balances with central Banks, balances due from Banks, treasury bills and other governmental notes, and loans and facilities to Banks and clients. Maturity term of percentage of loans to clients that are maturing within a period is extended in the normal course of the Bank's business. Moreover, some debt instruments, treasury bills and other governmental notes are pledged to cover liabilities. The Bank has the ability to meet unexpected net cash flows through selling securities, and finding other financing sources.

For External Use - 37 -

Notes to the Consolidated Financial Statements For the period ended March 31 2024



- Due from Banks:

The fair value of floating rate placements and overnight deposits is their carrying amount. The estimated fair value of fixed interest bearing deposits is based on discounted cash flows using prevailing money-market interest rates for debts with similar credit risk and similar maturity date.

- Loans and advances to banks:

Loans and advances to banks are represented in loans other than deposits with banks.

The expected fair value for loans and advances represents the discounted value of future cash flows expected to be collected. Cash flows are discounted by adopting the current market rate to determine the fair value.

- Loans and advances to customers

Loans and Facilities are net of provisions for impairment. The estimated fair value of loans and Facilities represents the discounted amount of estimated future cash flows expected to be received. Expected cash flows are discounted at current market rates to determine fair value.

- Financial Investments:

Investments in financial securities in the previous table include only held to maturity bearing assets. Available for sale assets are assessed at fair value with the exception of equity instruments which the bank has been unable to evaluate their fair value to a reliable extent. The fair value of financial assets held to maturity is determined based on market rates or prices obtained from brokers. If these data are unavailable then the fair value is assessed by applying the financial markets' rates for negotiable financial securities with similar credit features, maturity dates as well as similar rates

- Due to other banks and customers:

The estimated fair value of deposits with no stated maturity, which includes non-interest-bearing deposits, is the amount repayable on demand. The estimated fair value of fixed interest-bearing deposits and other borrowings not quoted in an active market is based on discounted cash flows using interest rates for new debts with similar remaining maturity.

3.5 Capital Management

The Bank's objectives when managing capital, which consists of another items in addition of owner's equity stated in balance sheet are:

- To comply with the capital requirements in Egypt.
- To safeguard the Bank's ability to continue as an ongoing concern so that it can continue to provide returns for shareholders and stakeholders
- To maintain a strong capital base to support the development of its business.
- Capital adequacy and the use of regulatory capital are monitored daily by the Bank's management, employing techniques based on the guidelines developed by the Basel Committee as implemented by the Central bank Of Egypt, for supervisory purposes. The required information is filed with the Authority on a quarterly basis

Central bank Of Egypt requires the following:

- Maintaining an amount of LE 5 billion in accordance with the Central Bank Law No. 194 of 2020 issued on September 15, 2020, and the Central Bank granted banks a period not exceeding one period for those addressed to it to reconcile their positions in accordance with its provisions, and the Central Bank permitted an extension of this period for another period or periods not exceeding two periods
- Maintaining a percentage between capital elements and asset and contingent liabilities elements weighted by risk equals to or exceeds 12.50 %. The numerator of the capital adequacy ratio consists of the following two tiers:

Tier One:

Represented in basic capital which consists of paid-in-capital (after deducting the book value of treasury shares), retained profits and reserves from profit appropriation with the exception of general banking risk reserve less any goodwill previously recognized or any carried over losses and 40% of intangible assets and deferred taxes.

The Conservative buffer is formed from the bank's annual profits as an additional independent pillar of the continuing base capital within the first tranche of the bank's capital base and thus to the total standard, and the Conservative buffer is originally configured from annual profits but is allowed to be configured if Components with the base capital meet this.

Tier Two:

Supplementary Capital consists of equivalent of the general risks provision related to creditworthiness bases issued by the Central Bank Of Egypt and not exceeding 1.25% of the total risk weighted assets and contingent liabilities, subordinated loans / deposits' term which exceed 5 periods(with amortization of 20% of their value each period of the last five periods of their term) and 45% of the increase between fair value and book value of financial investments available for sale, held to maturity and associates and subsidiaries

When calculating the total numerator of the capital adequacy ratio it should be taken into consideration that the supplementary capital does not exceed in any way the basic capital and that subordinated loans (deposits) do not exceed half Asset at risk are weighted ranging from zero up to 100% classified in accordance with the nature of the debit side of each asset, to reflect the related credit risks, while taking into consideration cash collaterals. Same treatment is applied on off-

balance amounts after making adjustments to reflect the contingent nature and probable losses of these amounts. the following table summarizes the components of basic and supplementary capital and capital adequacy ratios as at March 31, 2024

For External Use - 38 -



According to Basel II:	March 31,2024 EGP Thousands	Dec. 31,2023 EGP Thousands
<u>Capital</u>	14,417,694	13,138,661
Tier one (Basic capital):	_ 3,3_1,733 2	
Paid up capital	9,896,668	7,441,104
Reserves	1,336,579	1,021,635
Retained Earnings	1,815,164	1,595,242
Total balance of accumulated OCI items after regulatory adjustments	475,336	204,159
Interim Profits	-	2,209,221
Un controllable interest	29,372	27,114
Total deductions from basic capital	(240,190)	(214,641)
Total basic capital	13,312,928	12,283,833
Tier two (Supplementary capital)		-
45%of special reserve	10,098	10,098
Expected Credit losses for loans and regular contingent liabilities	1,094,667	844,730
Total supplementary capital	1,104,765	854,828
Risk weighted assets and contingent liabilities:		
Total credit risk	87,573,373	73,413,103
Total market risk	254,761	572,329
Total operational risk	5,962,155	4,072,889
Total	93,790,289	78,058,322
Capital adequacy ratio (%) *Taking into consideration the effect of Top 50 Customers	15.37%	16.83%

Based on consolidated financial statement figures and in accordance with Central Bank of Egypt regulation issued on 24 December 2012

The decision of the Central Bank of Egypt has been implemented to take into consideration the impact of 50 largest clients on the capital adequacy ratio starting from January 2017

For External Use - 39 -



3.6 <u>Leverage Ratio</u>

The measurement of financial leverage that supports the measurement of capital adequacy standard associated with the risk scale, simple and straightforward according does not account for the risk weights attributed its effectiveness to its ability to reduce the pressure on the banking system and indicate the leverage ratio to measure the adequacy of the first of its basic capital slide compared with total assets Bank, which is not less than 3%

The following table summarizes the components of leverage ratios as at March 31,2024:

	March 31,2024	Dec. 31,2023
Tier one (Basic capital):	EGP Thousands	EGP Thousands
Paid up capital	9,896,668	7,441,104
Reserves	1,336,579	1,021,635
Total balance of accumulated OCI items after regulatory	475,336	204,159
Retained profits	1,815,164	1,595,242
Interim Profits	-	2,209,221
Un controllable interest	29,372	27,114
Total deductions from basic capital	(240,190)	(214,641)
Total basic capital	13,312,928	12,283,833
Assets and contingent liabilities:		
Assets	141,230,867	117,114,289
contingent liabilities	16,081,982	14,098,809
Total Assets and contingent liabilitie	157,312,849	131,213,098
Leverage ratio (%)	8.46%	9.36%

4- The significant accounting estimates and assumptions

The bank applies estimates and assumptions, which affect the amounts of assets and liabilities to be disclosed within the following financial Year. Estimates and assumptions are continuously assessed based on historical experience and other factors as well, including the expectations of future events, which are considered reasonable in the light of available information and surrounding circumstances.

(A) The fair value of derivatives

The fair values of financial instruments, which are not listed in active markets, is identified by applying valuation methods. When such methods are used to identify fair value, they are tested and reviewed Yearically by qualified personnel who are independent of the body that prepared them.

(B) Income taxes

The bank records the liabilities of the expected results of tax examination according to estimates of the probability of the emergence of additional taxes. When there is, a variance between the final result of taxes and the amounts previously recorded then these variances will affect the income tax and deferred tax provision for the Year in which the variance has been identified.

For External Use - 40 -



5- Interest income & loans and similar income

	The Period Ended	The Period Ended
	March 31,2024	March 31,2023
Interest From Loans and Similar Income:	EGP Thousands	EGP Thousands
Loans and Facilities for Customers	2,543,948	1,885,619
Treasury Bills	911,627	414,550
Treasury Bonds	256,809	372,398
Corporate Bonds	42,252	7,360
Deposits and Current Accounts	896,470	257,358
Other -	6,387	11,226
Total	4,657,493	2,948,511
Interest income & loans and similar expenses		
Deposits and Current Accounts:		
Banks	(467,994)	(242,996)
Customers	(2,190,568)	(1,394,191)
Other loans	(26,631)	(32,291)
Repruchase agreement - Sale treasury bills	(265)	(112,561)
Other	(72)	-
Total	(2,685,531)	(1,782,039)
Net	1,971,962	1,166,472

6- Net Income from Fees and Commissions	The Period Ended	The Period Ended
	March 31,2024	March 31,2023
Fees and commissions income:	EGP Thousands	EGP Thousands
Fees and commission related to credit and operational	427,653	351,517
Custody Fees	2,995	1,180
Other Fees	108,973	64,569
Total	539,621	417,266
Fees and Commissions Expenses:		
Other fees paid	(109,230)	(72,027)
Total	(109,230)	(72,027)
Net	430,391	345,239

For External Use - 41 -



7-	Net Trading Income	The Period Ended	The Period Ended
		March 31,2024	March 31,2023
	Profit (losses) on revaluation of currencies spot contracts	EGP Thousands	EGP Thousands
-	Profit (losses) from foreign exchange	165,228	123,685
-	Profit (losses) from forward contracts	(4,111)	-
-	Profit (losses) on revaluation of currencies spot contracts	183	81
-	Profit arising from sale of trading investments	29,299	15,962
-	Valuation differences of trading investments	5,449	72
-	Debt instruments for trading investments	9,532	12,829
	Total	205,580	152,628
		The Period Ended	The Period Ended
		March 31,2024	March 31,2023
8-	Impairment (charge) release for credit losses	EGP Thousands	EGP Thousands
-	Expected of Credit losses for Loans and overdrafts for customers	(57,157)	(124,212)
-	Expected of Credit losses for Treasury bills	(109,186)	(36,575)
-	Expected of Credit losses for Treasury Bonds	(4,337)	(178)
-	Expected of Credit losses for Loans and overdrafts for Banks	9,699	(41)
-	Expected of Credit losses for Due from banks	(1,349)	(6,243)
-	Expected of Credit losses for Corporate Bonds	1	(435)
-	Expected of Credit losses for Accrued revenues	(2,635)	(889)
	Administration	(164,963)	(168,573)
9-	Administrative expenses	m p : 15 1 1	m
		The Period Ended March 31,2024	The Period Ended March 31,2023
		EGP Thousands	EGP Thousands
Staff	F Costs	Eur Thousanus	Lui inousanus
<u>o car</u>	Salaries and Wages	(0.4.4.00=)	
-		(316,227)	(263,665)
-	Social insurance	(11,479)	(9,550)
<u>Pens</u>	sion costs		
-	Defined contribution scheme	(10,634)	(9,947)
-	Defined benefits scheme	(21,570)	(19,104)
Othe	er Administrative expenses		
-	Operations expenses	(66,756)	(41,759)
-	Communications expenses	(24,600)	(14,844)
-	Business expenses	(137,830)	(39,409)
-	stationery expenses	(5,524)	(3,960)
-	Service expenses	(144,992)	(113,231)
-	Depreciation expenses	(61,565)	(49,135)
	Total	(801,176)	(564,605)
	American de la constante de la	d and ad Manch 24, 2024	

* Average monthly total salaries of highest 20 employees For the Period ended March 31, 2024 was EGP 7,939 thousands

For External Use - 42 -



		The Period Ended	The Period Ended
		March 31,2024	March 31,2023
10-	Other operating income (expenses):	EGP Thousands	EGP Thousands
	Profit (loss) resulting from revaluation of foreign currency balances of assets and liabilities of monetary nature other than those held for trading or originally classified at fair value through profit and loss	(29,632)	(61,125)
-	Collected Telex, Swift, Postage, Printed matters & Photocopy	24,447	21,836
-	Legal service income	29	37
-	(Charges) release of other provisions	(125,000)	(32,331)
-	Profit (Loss) Acquired assets	1,055	(68)
-	Miscellaneous income	10,656	13,240
-	Miscellaneous expenses	(6,602)	(3,302)
	Total	(125,046)	(61,713)

11- Cash and balances with central bank of Egypt

11- Cash and balances with central bank of Egypt		
	March 31,2024	Dec. 31,2023
	EGP Thousands	EGP Thousands
- Cash on hand	518,116	376,756
- Due from Central Bank of Egypt (Reserve Ratio)	8,311,724	8,822,474
- Less: Expected Credit losses	(23,491)	(14,487)
Total	8,806,349	9,184,743
- Fixed bearing balances	4,731,582	2,918,071
- Non- interest bearing balances	4,074,767	6,266,672
	8,806,349	9,184,743

 $^{^{*}}$ Balances with the Central Bank of Egypt includes the dollar deposit under the reserve ratio (10%), which is settled on maturity 22 May 2024

12- <u>Due from banks</u>

-	current accounts
	Deposits

Less: Expected Credit Loss provision

Total

Central Bank (other than obligatory resrve)

Local banks

Foreign banks

Less: Expected Credit Loss

Total

Total

Non - interest bearing balances

Fixed bearing balances

Current Balances

Dec. 31,2023
EGP Thousands
753,092
19,969,927
(156)
20,722,864
11,352,381
5,541,786
3,828,852
(156)
20,722,864
753,092
19,969,771
20,722,864
20,722,864

For External Use - 43 -



13- Financial Assets at Fair value through P&L

Debt instruments:	March 31,2024 EGP Thousands	Dec 31,2023 EGP Thousands
Treasury bills and other governmental notes at Fair value through P&L	554,463	222,217
Unearned income	(23,194)	(3,044)
Financial investment portfolios managed by others	98,046	102,871
Mutual Funds:		
Export Development Bank of Egypt Fund -The Second - The Monetary	214,256	202,298
Total	843,571	524,342

14- Loans and advances to customers

		March 31,2024	Dec 31,2023
		EGP Thousands	EGP Thousands
	Individual :		
-	Overdraft	204,977	374,017
-	Credit cards	207,068	169,734
-	Personal loans	7,492,557	6,332,254
-	Mortgages	929,814	837,564
	Corporate:		
-	Overdraft	34,804,808	29,566,745
-	Direct loans	10,398,654	9,583,148
-	Syndicated loans	9,081,588	7,529,938
-	Less:interest in suspense	(136,451)	(151,582)
-	Less:Expected Credit losses	(2,275,286)	(2,108,574)
	Net	60,707,729	52,133,245

Loans and advances to Banks	March 31,2024	Dec 31,2023
	EGP Thousands	EGP Thousands
- Discounted documents	1,089,478	732,630
Total	1,089,478	732,630
- Less:Expected Credit losses	(52,642)	(40,854)
Net	1,036,836	691,776

For External Use - 44 -

Notes to the Consolidated Financial Statements

For the period ended March 31 2024



the period chaca march 31 2024			حيت . حدر، ت	.جتحصري ت
Loans Provisions Analysis for custmoers				
losses between the beginning and end of the Period as aresult of these factors:		March 31,2024		
	Stage 1	Stage 2	Stage 3	Takal
	months 12	Life time	Life time	Total
	EGP Thousands	EGP Thousands	EGP Thousands	EGP Thousand
Balance at the beginning of the Period	517,050	624,069	967,455	2,108,574
Expected Credit losses	(9,002)	(51,832)	117,989	57,155
Used Provision during the Period Collections from loans previously written-off	-	•	(12,642)	(12,642)
•	2,420	•	•	2,420
Cumulative foreign currencies translation differences	35,602	45,883	38,295	119,780
Balance at the end of the Period	546,069	618,121	1,111,096	2,275,286
Loans Provisions Analysis for Banks				
Losses between the beginning and end of the Period as aresult of these factors:				
	Stage 1	Stage 2	Stage 3	Total
	months 12	Life time	Life time	
	EGP Thousands	EGP Thousands	EGP Thousands	EGP Thousands
Balance at the beginning of the Period	-	40,854	-	40,854
Expected Credit losses	_	(9,782)	_	(9,782)
Cumulative foreign currencies translation differences	-	21,570	-	21,570
Balance at the end of the Period	-	52,642	-	52,642
		Dec 31,2023		
	Stage 1	Stage 2	Stage 3	m . 1
	months 12	Life time	Life time	Total
	EGP Thousands	EGP Thousands	EGP Thousands	EGP Thousand
Balance at the beginning of the Period	298,576	398,782	1,008,317	1,705,675
Expected Credit losses	187,127	206,887	142,618	536,632
Used Provision during the Period Collections from loans previously written-off	18,568	-	(262,297)	(262,297) 18,568
	12,779	18,399	- 78,817	109,995
Cumulative foreign currencies translation differences		· · · · · · · · · · · · · · · · · · ·		
Balance at the end of the Period	517,050	624,069	967,455	2,108,574
	Stage 1	Stage 2	Stage 3	Total
	months 12	Life time	Life time	
	EGP Thousands	EGP Thousands	EGP Thousands	EGP Thousand
Balance at the beginning of the Period	-	207	-	207
Expected Credit losses	-	40,596	-	40,596
Cumulative foreign currencies translation differences	-	52	-	52

16- Drivatives

Balance at the end of the Period

Currency Swap / yield contracts represent commitments to exchange a range of cash flows. These contracts result in currency exchange or rates (Fixed rate with variable (rate, for example) or (all with swap contracts and currencies

40,854

40,854

The actual exchange of contract amounts is only in certain currency swap contracts. The Bank's credit risk is the potential cost of replacing the swap contracts if the other parties fail to perform their obligations

This risk is monitored on an ongoing basis in comparison to the fair value and by contractual amount, and for credit risk control The Bank evaluates the counterparty using the same techniques used in the lending activities

·	March 31 Fair Va	•	Dec 31,2023 Fair Value	
	Assets Liabilities		Assets	Liabilities
	EGP Thousands	EGP Thousands	EGP Thousands	EGP Thousands
Swap Contract	784,652	784,371	27,606	27,505
Forward contract	-	-	68,781	64,671
Total Assets (Liabilities) Drivatives	281	-	4,211	-

For External Use - 45 -



16- Financial Investment

		March 31,2024	Dec 31,2023
		EGP Thousands	EGP Thousands
A/16	Financial Assets at Fair value through OCI:		
-	Debt instruments-fair value:		
-	Listed in stock market	1,704,065	1,658,420
-	NET	1,704,065	1,658,420
-	Treasury bills and other governmental notes at Fair value through OCI	23,788,666	19,610,853
	Unearned income	(2,379,990)	(478,717)
	NET	21,408,677	19,132,136
-	Equity instruments-fair value:		
-	Certificates of mutual funds issued according to determined percentages	67,160	62,198
-	Unlisted in stock market	775,795	583,250
	(1) Total Financial Assets at Fair value through OCI	23,955,697	21,436,004
B/16	Amortized cost investment		
-	Debt instruments at amortized cost:		
-	Listed in stock market	6,118,905	6,848,051
-	Less: Expected Credit losses	(26,628)	(13,390)
-	NET	6,092,277	6,834,661
-	Treasury bills and other governmental notes by Amortized cost	1,033,125	1,156,375
-	Unearned income	(60,688)	(56,921)
-	Less: Expected Credit losses	-	-
-	NET	972,437	1,099,454
-	(2) Total Amortized cost investment	7,064,714	7,934,115
-	(1+2) Total Financial Investments	31,020,411	29,370,119
-	Current balances	30,244,616	28,786,869
-	Non-current balances	775,795	583,250
		31,020,411	29,370,119
-	Fixed interest debt instruments	29,441,490	27,961,783
-	Variable interest debt instruments	735,966	762,888
		30,177,456	28,724,671

The Bank reclassified debt instruments government bonds from financial investment at Fair value through OCI to Amortized cost investment, as bank has the ability & intension to keep it till maturity date, The value of the bonds on the date of listing (outstanding on March 31, 2024) Amounted to 2,876,372 thousand EGP

The following table shows book value & fair value as at 31 March 2024 for reclassified government bonds:

	Book Value	Fair Value
Government Bonds	2,868,140	2,609,760

^{*} The fair value that would have been recognized in equity gains if government bonds had not been reclassified amount of 258,381 Thousands EGP

For External Use - 46 -



		EGP Thousands	
	Financial investment at Fair value through OCI	Financial investment Amortized cost	Total
The balance after Adjasment at 1 jan 2023	15,868,061	12,103,367	27,971,428
Additions	830,260	704,379	1,534,639
Deductions (selling-redemptions)	(702,861)	(5,291,722)	(5,994,583)
Changes in Zero copoun bonds' unearned income	-	120,540	120,540
Foreign Exchange revaluation differences	255,598	155,649	411,247
Profit (losses) from change in fair value	86,229	(4,394)	81,836
amortization for Discount and premium	4,699	41,012	45,711
Expected Credit losses	-	(9,984)	(9,985)
Ending balance at 31 Dec 2023	16,341,985	7,818,847	24,160,831
Net change in Treasury bills and other governmental notes at Fair value through OCI	5,060,121	119,800	5,179,921
The change in Unearned income	33,898	(4,672)	29,226
Expected Credit losses	-	141	141
beginning balance at 1 Jan 2024	21,436,004	7,934,116	29,370,120
Additions	-	217,033	217,033
Deductions (selling-redemptions)	(350,248)	(1,464,101)	(1,814,349)
Changes in Zero copoun bonds' unearned income	-	14,419	14,419
Foreign Exchange revaluation differences	294,013	486,525	780,537
Profit (loss) from change in fair value	297,195	519	297,716
amortization for Discount and premium	2,192	16,458	18,651
Expected Credit losses	-	(13,238)	(13,239)
Ending balance	21,679,156	7,191,731	28,870,888
Net change in Treasury bills and other governmental notes	4,177,813	(123,250)	4,054,563
The change in Unearned income	(1,901,273)	(3,767)	(1,905,039)
Expected Credit losses	-	-	-
Ending balance at 31 March 2024	23,955,697	7,064,714	31,020,411

For External Use - 47 -



Treasury bills and other governmental notes at Fair value through OCI	March 31,2024	Dec. 31,2023
Represented in:	EGP Thousands	EGP Thousands
-	1,541,425	9,607,125
91 days Maturity	1,0 11,120	3,007,123
- 182 days Maturity	2,169,825	2,330,225
	2,860,475	402,300
273 days Maturity		
- 364 days Maturity	17,160,711	7,269,833
Total	23,732,436	19,609,483
- Unearned income	(2,379,990)	(478,717)
Total	21,352,446	19,130,766
Profit (loss) from change in fair value	67,142	12,137
- Tone (1055) I one change in tall value	(10,911)	(10,767)
Repurchase agreement - sale treasury bills	(10,911)	(10,707)
Total	21,408,677	19,132,136

Within the item of treasury bills amount 21,500 EGP thousands owed to the Central Bank of Egypt against mortgage finance and amount 41,875 EGP thousands of small & medium enterprises 7% As of 31 March 2024

Profit (Losses) from Financial Investments

	The Period Ended	The Period Ended
	March 31,2024	March 31,2023
	EGP Thousands	EGP Thousands
Profit from selling Financial Investments at Fair value through OCI	-	696
Profit from selling treasury bills	10,106	308
Profit from selling treasury bonds	456	2,421
Total	10,562	3,425

17- Financial investment in subsidiaries and associated co

	March 31,2024	Ratio	Dec. 31,2023	Ratio
	EGP Thousands	%	EGP Thousands	%
Philae Cruisers company	6,875	28.94%	6,875	28.94%
	6,875	28.94%	6,875	28.94%

Philae Cruisers company is one of the associates of Egypt Capital holding Company, and it is not consolidated due to the lack of control of the bank over it in any way required by the bases of consolidating basis.

For External Use - 48 -

20



18- Intangible Assets	March 31,2024	Dec 31,2023
	EGP Thousands	EGP Thousands
Net book value at the beginning of the Period	396,722	200,053
Additions	41,833	196,669
Adjustments	428	
Net book value at the end of the Period (1)	438,983	396,722
Accumulated depreciation at the beginning of the Period	250,652	157,575
Amortization expense	29,631	93,077
Adjustments	830	-
Accumulated depreciation at the end of the Period (2)	281,113	250,652
Net intangible assets at the end of the Period (1 - 2)	157,870	146,070

Accrued revenues* Prepaid expenses)-	Other Assets	March 31,2024	Dec 31,2023
Prepaid expenses 291,071 218,837 Advances for purchase of fixed assets 1,075,493 1,053,785 Acquired assets (Net) 589,388 468,824 Insurances and trusts 15,149 14,103 Suspense assets 1,398,941 1,213,348 Purchase of financial rights 393,755 581,825 Total 4,767,150 4,429,260 Less: Expected Credit losses (7,476) (6,454) NET 4,759,674 4,222,805 March 31,2024 Bec 31,202 EGP Thousands Accrued income for medium term loans 487,464 451,519 Accrued income for financial investments 339,457 350,611 Total 1,003,353 878,537 Less: Expected Credit losses (7,338) (6,293) NET 996,015 872,244 Work in process is as follows: March 31,2024 Dec 31,202 EGP Thousands EGP Thousands EGP Thousands Book value at the Period of the Period 1,053,785 1,025,368 Additions during the Period			EGP Thousands	EGP Thousands
Advances for purchase of fixed assets		Accrued revenues*	1,003,353	878,537
Acquired assets (Net) Insurances and trusts Insurance and truster Insuranc		Prepaid expenses	291,071	218,837
Insurances and trusts 15,149 14,103 Suspense assets 1,398,941 1,213,348 Purchase of financial rights 393,755 581,825 Total 4,767,150 4,429,260 Less: Expected Credit losses (7,476) (6,454) NET 4,759,674 4,422,805 March 31,2024 EGP Thousands EGP Thousands EGP Thousands Accrued income for medium term loans 487,464 451,519 Accrued income for financial investments 339,457 350,611 Total 1,003,353 878,537 Less: Expected Credit losses (7,338) (6,293) NET 996,015 872,244 Work in process is as follows: March 31,2024 EGP Thousands EGP Thousands Book value at the Period of the Period 1,053,785 1,025,368 1,025,368 Additions during the Period 34,315 89,505 89,505 Transferred to fixed assets (12,608) (61,088)		Advances for purchase of fixed assets	1,075,493	1,053,785
Suspense assets 1,398,941 1,213,348 Purchase of financial rights 393,755 581,825 Total 4,767,150 4,429,260 Less: Expected Credit losses (7,476) (6,454) NET 4,759,674 4,422,805 March 31,2024 EGP Thousands EGP Thousands EGP Thousands Accrued income for medium term loans 487,464 451,519 Accrued income for financial investments 339,457 350,611 Total 1,003,353 878,537 Less: Expected Credit losses (7,338) (6,293) NET 996,015 872,244 Work in process is as follows: March 31,2024 EGP Thousands Dec 31,202 Book value at the Period of the Period 1,053,785 1,025,368 Additions during the Period 34,315 89,505 Transferred to fixed assets (12,608) (61,088)		Acquired assets (Net)	589,388	468,824
Purchase of financial rights 393,755 581,825 Total 4,767,150 4,429,260 Less: Expected Credit losses (7,476) (6,454) NET 4,759,674 4,422,805 March 31,2024 Dec 31,202 EGP Thousands EGP Thousands EGP Thousands EGP Thousands Accrued income for due from banks 176,433 76,407 Accrued income for financial investments 339,457 350,611 Total 1,003,353 878,537 Less: Expected Credit losses (7,338) (6,293) NET 996,015 872,244 Work in process is as follows: March 31,2024 Dec 31,202 EGP Thousands EGP Thousands EGP Thousands Book value at the Period of the Period 1,053,785 1,025,368 Additions during the Period 34,315 89,505 Transferred to fixed assets (12,608) (61,088)		Insurances and trusts	15,149	14,103
Total		Suspense assets	1,398,941	1,213,348
Less: Expected Credit losses (7,476) (6,454) NET 4,759,674 4,422,805 March 31,2024 Dec 31,202 EGP Thousands EGP Thousands Accrued income for medium term loans 487,464 451,519 Accrued income for financial investments 339,457 350,611 Total 1,003,353 878,537 Less: Expected Credit losses (7,338) (6,293) NET 996,015 872,244 Work in process is as follows: March 31,2024 Dec 31,202 EGP Thousands EGP Thousands EGP Thousands Book value at the Period of the Period 1,053,785 1,025,368 Additions during the Period 34,315 89,505 Transferred to fixed assets (12,608) (61,088)		Purchase of financial rights	393,755	581,825
NET 4,759,674 4,422,805 March 31,2024 Dec 31,202 EGP Thousands EGP Thousands Accrued income for due from banks 176,433 76,407 Accrued income for financial investments 339,457 350,611 Total 1,003,353 878,537 Less: Expected Credit losses (7,338) (6,293) NET 996,015 872,244 Work in process is as follows: March 31,2024 Dec 31,202 EGP Thousands EGP Thousands EGP Thousands Book value at the Period of the Period 1,053,785 1,025,368 Additions during the Period 34,315 89,505 Transferred to fixed assets (12,608) (61,088)		Total	4,767,150	4,429,260
March 31,2024 EGP Thousands EGP Thousands EGP Thousands Accrued income for medium term loans 487,464 451,519 Accrued income for due from banks 176,433 76,407 Accrued income for financial investments 339,457 350,611 Total 1,003,353 878,537 Ess: Expected Credit losses (7,338) (6,293) NET 996,015 872,244 Work in process is as follows: March 31,2024 EGP Thousands EGP Thousands EGP Thousands Additions during the Period 34,315 89,505 Transferred to fixed assets (12,608) (61,088)		Less: Expected Credit losses	(7,476)	(6,454)
EGP Thousands EGP Thousands Accrued income for medium term loans 487,464 451,519 Accrued income for due from banks 176,433 76,407 Accrued income for financial investments 339,457 350,611 Total 1,003,353 878,537 Less: Expected Credit losses (7,338) (6,293) NET 996,015 872,244 Work in process is as follows: March 31,2024 EGP Thousands Book value at the Period 1,053,785 1,025,368 Additions during the Period 34,315 89,505 Transferred to fixed assets (12,608) (61,088)		NET	4,759,674	4,422,805
EGP Thousands EGP Thousands Accrued income for medium term loans 487,464 451,519 Accrued income for due from banks 176,433 76,407 Accrued income for financial investments 339,457 350,611 Total 1,003,353 878,537 Less: Expected Credit losses (7,338) (6,293) NET 996,015 872,244 Work in process is as follows: March 31,2024 EGP Thousands Book value at the Period 1,053,785 1,025,368 Additions during the Period 34,315 89,505 Transferred to fixed assets (12,608) (61,088)				
Accrued income for medium term loans 487,464 451,519 Accrued income for due from banks 176,433 76,407 Accrued income for financial investments 339,457 350,611 Total 1,003,353 878,537 Less: Expected Credit losses (7,338) (6,293) NET 996,015 872,244 Work in process is as follows: March 31,2024 Dec 31,202 EGP Thousands EGP Thousands EGP Thousands Book value at the Period of the Period 1,053,785 1,025,368 Additions during the Period 34,315 89,505 Transferred to fixed assets (12,608) (61,088)			March 31,2024	Dec 31,2023
Accrued income for due from banks 176,433 76,407 Accrued income for financial investments 339,457 350,611 Total 1,003,353 878,537 Less: Expected Credit losses (7,338) (6,293) NET 996,015 872,244 Work in process is as follows: March 31,2024 Dec 31,202 EGP Thousands EGP Thousands EGP Thousands Additions during the Period 1,053,785 1,025,368 Additions during the Period 34,315 89,505 Transferred to fixed assets (12,608) (61,088)			EGP Thousands	EGP Thousands
Accrued income for financial investments 339,457 350,611 Total 1,003,353 878,537 Less: Expected Credit losses (7,338) (6,293) NET 996,015 872,244 Work in process is as follows: March 31,2024 Dec 31,202 EGP Thousands EGP Thousands EGP Thousands Book value at the Period of the Period 1,053,785 1,025,368 Additions during the Period 34,315 89,505 Transferred to fixed assets (12,608) (61,088)		Accrued income for medium term loans	487,464	451,519
Total 1,003,353 878,537 Less: Expected Credit losses (7,338) (6,293) NET 996,015 872,244 Work in process is as follows: March 31,2024 Dec 31,202 EGP Thousands EGP Thousands EGP Thousands Book value at the Period of the Period 1,053,785 1,025,368 Additions during the Period 34,315 89,505 Transferred to fixed assets (12,608) (61,088)		Accrued income for due from banks	176,433	76,407
Less: Expected Credit losses (7,338) (6,293) NET 996,015 872,244 Work in process is as follows: March 31,2024 Dec 31,202 EGP Thousands EGP Thousands EGP Thousands Additions during the Period 1,053,785 1,025,368 Additions during the Period 34,315 89,505 Transferred to fixed assets (12,608) (61,088)		Accrued income for financial investments	339,457	350,611
NET 996,015 872,244 Work in process is as follows: March 31,2024 EGP Thousands Dec 31,202 EGP Thousands Book value at the Period of the Period Additions during the Period Transferred to fixed assets 1,053,785 34,315 (12,608) 1,025,368 (61,088)		Total	1,003,353	878,537
Work in process is as follows: March 31,2024 EGP Thousands Book value at the Period of the Period 1,053,785 1,025,368 Additions during the Period 34,315 89,505 Transferred to fixed assets (12,608) (61,088)		Less: Expected Credit losses	(7,338)	(6,293)
Book value at the Period of the Period 1,053,785 1,025,368 Additions during the Period 34,315 89,505 Transferred to fixed assets (12,608) (61,088)		NET	996,015	872,244
Book value at the Period of the Period 1,053,785 1,025,368 Additions during the Period 34,315 89,505 Transferred to fixed assets (12,608) (61,088)				
Book value at the Period of the Period1,053,7851,025,368Additions during the Period34,31589,505Transferred to fixed assets(12,608)(61,088)		Work in process is as follows:	March 31,2024	Dec 31,2023
Additions during the Period 34,315 89,505 Transferred to fixed assets (12,608) (61,088)			EGP Thousands	EGP Thousands
Transferred to fixed assets (12,608) (61,088)		Book value at the Period of the Period	1,053,785	1,025,368
(7,23)		8	34,315	89,505
Balance at the End of the Period 1,075,493 1,053,785		Transferred to fixed assets	(12,608)	(61,088)
		Balance at the End of the Period	1,075,493	1,053,785

The assets whose ownership has devolved to the bank in settlement of debts are proven at the value at which they were transferred to the bank, which is represented in the value of the debts that the bank management decided to waive in exchange for these assets. In the event that there is objective evidence of the occurrence of impairment losses in the value of these assets at a date subsequent to the transition, then the value of the loss is measured for each asset separately by the difference between the book value of the asset and its net selling value or the present value of future cash flows estimated from the use of the asset and discounted at the current market rate for similar assets, whichever is higher. The book value of the asset is reduced through the use of an impairment account and the recognition of the value of the loss in the income statement under the item "other operating income (expenses)". If the impairment loss decreases in any subsequent Period, and that decrease can be linked objectively to an event that occurred after the impairment loss was recognized, then the previously recognized impairment loss is returned to the income statement, provided that this response does not result in an asset value exceeding the value that was previously recognized. It would have been possible for the asset to reach it if these impairment losses had not been recognized, provided that the disposal of these assets is taken into account within the time year specified in accordance with the provisions of the law. And if these assets are not disposed of within the specified year in accordance with Law No. 194 of 2020, the general bank risk reserve is reinforced by the equivalent of 10% of the value of these assets annually. Under "other operating income (expenses).

For External Use - 49 -



20- FIXED ASSETS (NET)

	Land	Premises	Computers	Vehicles	Fixture and improvements	Equipment	Furniture	Others	Total
Cost at the beginning of the Period	323,727	733,445	293,081	23,810	527,145	93,046	62,925	48,387	2,105,565
Additions during the Period	-	4,159	13,226	561	13,143	888	3,021	127	35,125
Disposals during the Period	-	-	-	-	(11)	-	-	-	(11)
Cost at the end of the Period (1)	323,727	737,604	306,307	24,371	540,277	93,934	65,946	48,515	2,140,680
Accumulated depreciation at the beginning of the Period	-	146,248	217,438	17,242	383,293	52,370	36,314	32,118	885,022
Depreciation charged for the Period	-	4,463	12,594	767	10,286	1,834	1,352	259	31,555
Accumulated depreciation for disposals	-		-	-	(11)	-	-	-	(11)
Accumulated depreciation at the end of the Period (2)	-	150,712	230,032	18,008	393,568	54,204	37,666	32,376	916,567
Net book value at the end of the Period (1-2)	323,727	586,892	76,275	6,363	146,708	39,730	28,279	16,138	1,224,114
Net book value at the beginning of the Period	323,727	587,197	75,643	6,568	143,852	40,677	26,610	16,270	1,220,543

^{*} Fixed assets include assets that have not been registered under the name of the bank in the amount of 84,169 Thousand Egyptian pound (Before Depreciation)

For External Use

Notes to the Consolidated Financial Statements

For the period ended March 31 2024



Dec 31,2023

Deferred Tax liabilities

March 31 2024

-21 Deferred Tax Assets / Liabilitie

Deferred income tax was calculated based on the deferred tax differences according to the liability method using an effective tax rate for the current fiscal year. Deferred tax assets resulting from carried forward tax losses shall not be recognized unless future taxable profits, through which carried forward taxable losses can be utilized, are likely to be proven. Clearing between deferred tax assets and liabilities is made in case of there is a legal justification for Offsetting between current tax on assets and liabilities and also when deferred income tax belong to the same tax authority, the following table represents deferred tax assets and liabilities:

March 31,2024

Deferred Tax Assets

Dec 31,2023

		March 31,2024	Dec 31,2023	March 31,2024	Dec 31,2023
		EGP Thousands	EGP Thousands	EGP Thousands	EGP Thousands
	Deferred tax – other provisions	3,237	3,039	-	-
	Tax effect of the difference between accounting depreciation and tax depreciation	4,214	-	-	151
	Deferred Taxes - fair value differences resulting from the evaluation of financial investments aat Fair value through OCI in foreign currencies	-	-	134,939	55,577
	Total Deferred Tax (Asset-Liabilitie)	7,451	3,039	134,939	55,728
	Net Deferred Tax			127,488	52,689
	<u>Companies</u>				
	Deferred Tax Assets / Liabilities	287	247	16,302	16,337
	Net Tax	287	247	143,789	69,026
		Deferred	Tax Assets	Deferred T	ax liabilities
		March 31,2024	Dec 31,2023	March 31,2024	Dec 31,2023
		EGP Thousands	EGP Thousands	EGP Thousands	EGP Thousands
	The beginning of the year	3,039	1,546	55,728	28,579
	Additions during the year	4,413	1,493	79,362	30,290
	Disposals during the year	-	-	(151)	(3,141)
	The Ending balance	7,451	3,039	134,939	55,728
22-	<u>Due to banks</u>			March 31,2024	Dec 31,2023
				EGP Thousands	EGP Thousands
	Current accounts			162,023	5,131
	Deposits			12,924,719	12,408,826
				13,086,743	12,413,957
	Local banks			12,040,650	10,187,677
	Foreign banks			1,046,092	2,226,280
				13,086,743	12,413,957
	Non - interest bearing balances			162,023	5,131
	Fixed bearing balances			12,924,719	12,408,826
				13,086,743	12,413,957
	Current Balances			13,086,743	12,413,957
23-	Repurchase Agreements - Sale Treasury Bills			March 31,2024	Dec 31,2023
-				EGP Thousands	EGP Thousands
	a la coma polita sul a la				
	Sale of Treasury Bills with a repurchase obligation			19,630	19,913

For External Use - 51 -



24- Customers Deposits

	March 31,2024	Dec 31,2023
	EGP Thousands	EGP Thousands
Demand Deposits	49,143,938	38,232,534
Time Deposits	42,884,344	34,228,639
Saving deposits and certificates of deposit	12,747,931	11,724,135
Other Deposits	2,666,216	2,522,074
Total	107,442,430	86,707,383
Retail Deposits	17,334,395	15,441,208
Corporate Deposits	90,108,035	71,266,175
Total	107,442,430	86,707,383

25- Debt Instruments

Export Credit Guarantee Company of Egypt issued Bonds by EGP 50 million with 5% annually interest rate, and this bonds will be amortized at the end of the company

26- Other loans				
	Maturity date	% Rate	March 31,2024	Dec 31,2023
	Maturity date	70 Kate	EGP Thousands	EGP Thousands
Agricultural Sector Development Program (ADP)	Sep 14,2026	2.31%	207,925	199,925
Management of the National Bank of Egypt	September 03,2028	1.75%	15,389	12,570
Green for growth fund	June 15,2026	8.47%	622,386	435,312
Sanad fund	Jan 5,2026	8.48%	423,100	371,119
CBE for small & medium projects 7%	July 1,2025	3.00%	29,094	37,284
projects Development Authority	Oct 1,2026	11.00%	1,500	1,500
EBE Factory Loan			574,746	504,218
European Bank for Reconstruction and Development	May 18,2025	7.43%	424,940	278,038
Total			2,299,081	1,839,965
Current Balances			0	-
Non-current Balances			2,299,081	1,839,965
Total			2,299,081	1,839,965
27- Other liabilities			March 31,2024	Dec 31,2023
			EGP Thousands	EGP Thousands
Accrued Interest			607,273	441,190
Prepaid Revenues			155,155	162,471
Accrued Expenses			432,054	330,917
Accrued Taxes and Insurances			40,961	33,454
Sundry Credit Balances			100	100
Suspense assets			1,740,996	1,376,543
Total			2,976,539	2,344,675

- 52 -For External Use



28- Other Provisions

March 31,2024	Balance at the beginning of the Period	Charges during the Period	Foreign currencies revaluation differences	Release (charge)Provisions no longer required	Transferred from(to)other sources	Provision used during the Period	Balance at the end of the Period
	EGP Thousands	EGP Thousands	EGP Thousands	EGP Thousands	EGP Thousands	EGP Thousands	EGP Thousands
Provision for claims (Taxs)	53,276	3,507	-	-	-	(8,208)	48,575
Provision for legal claims	26,204	19	9,879	-	-	-	36,102
Provision for contingent liabilities-Stage 1	96,025	67,379	10,312	(1,299)	-	-	172,416
Provision for contingent liabilities-Stage 2	3,436	20,788	378	(1,848)	-	-	22,753
Provision for contingent liabilities-Stage 3	335	123	-	(5)	-	-	453
Provision for Commitment -Stage 1	123,616	34,289	-	-	-	-	157,905
Provision for Commitment -Stage 2	32,686	1,195	-	(15,176)	-	-	18,705
Technical provisions for property and casualty insurance	46,163	5,720	15,858	(5,549)	-	-	62,193
Total	381,741	133,020	36,426	(23,876)	-	(8,208)	519,101

Dec 31,2023	Balance at the beginning of the Year	Charges during the Year	Foreign currencies revaluation differences	Release (charge)Provisions no longer required	Transferred from(to)other sources	Provision used during the Year	Balance at the end of the Year
	EGP Thousands	EGP Thousands	EGP Thousands	EGP Thousands	EGP Thousands	EGP Thousands	EGP Thousands
Provision for claims (Taxs)	40,298	21,562	-	-	-	(8,583)	53,276
Provision for legal claims	2,705	23,265	354	(101)	-	(19)	26,204
Provision for contingent liabilities-Stage 1	47,754	75,676	3,005	(30,410)	-	-	96,025
Provision for contingent liabilities-Stage 2	498	5,157	-	(2,219)	-	-	3,436
Provision for contingent liabilities-Stage 3	783	163	-	(611)	-	-	335
Provision for Commitment -Stage 1	109,862	22,783	-	(9,029)	-	-	123,616
Provision for Commitment -Stage 2	6,503	54,598	-	(28,415)	-	-	32,686
Technical provisions for property and casualty insurance	40,633	31,617	6,829	(32,916)	-	-	46,163
Total	249,036	234,820	10,188	(103,701)	-	(8,602)	381,741

- A provision for contingent liabilities includes indirect contingent liabilities

- Other provisions are reviewed in the financial position date and adjusted when necessary to show the best estimate of the

For External Use - 53 -



29- Capital and Reserves

29.1 Capital

The authorized capital amounted to LE 10,000,000,000. The issued and paid up capital amounted to LE 7,441,104,000 as of March 31, 2024, distributed over 744,110,400 common shares with a par value of EGP 10 each, and the shareholders structure as

Shareholders	No. of shares	%	Paidup capital
National investment bank	303,217,775	40.75%	3,032,177,750
Banque de misr	172,173,896	23.13%	1,721,738,960
National bank of Egypt	147,328,682	19.80%	1,473,286,820
Others	121,390,047	16.32%	1,213,900,470
	744,110,400	100%	7,441,104,000

- The bank was established in 1983 and paid up capital amounted to 50 Million pounds
- On January 9, 1988, the General Assembly agreed to increase the capital by an amount of 7.5 million pounds
 On December 30, 1991, the General Assembly agreed to increase the capital by 11.5 million pounds
- On May 16, 1996, the General Assembly agreed to increase the capital by an amount of 181 million pounds
- On January 20, 2002, the General Assembly agreed to increase the capital by 250 million pounds
 On September 29, 2003, the General Assembly agreed to increase the capital by 100 million pounds
- Board of Directors Decision No. 8 of 2006 dated September 12, 2006 to increase the capital by 200 million pounds Board of Directors Decision No. 18 of 2007 dated December 17, 2007 to increase the capital by 200 million pounds
- On September 23, 2008 the General Assembly agreed to increase the capital by 200 million pounds
- September 29, 2010, the General Assembly agreed to increase the capital by 240 million pounds
 On April 27, 2017, the General Assembly agreed to increase the capital by 288 million pounds
- On April 3, 2018, the General Assembly agreed to increase the capital by 1,000 million pounds - On Feb 28 2021, the General Assembly agreed to increase the capital by 545.6 million pounds
- On Feb 6,2022 The General Assembly agreed to increase the capital by an amount of 2000 million pounds cash was noted in the investment newspaper on August 17, 2022

March 31,2024

Dec 31,2023 EGP Thousands

> 316.495 3.870

716.313 205.981

247,008

(55,577)

81,866

32,842 198,432

1,747,230

- On October 25,2022 The General Assembly agreed to distribute 327 million egyptian pound free shares
- On March30,2023 the General Assembly approved the distribution of 840 million pounds as free shares distribution
- On October 25, 2022, the General Assembly agreed to increase the capital by 1,000 million pounds
 On March 27,2024 the General Assembly approved the distribution of 2,456 million pounds as free shares distribution

29.2 Reserves

- Reserves on March 31,2024 represented in the following

	EGP Thousand
- General banking risk reserve	909
- Banking risk reserve – acquired assets	-
- Legal reserve	1,039,378
- General reserve	205,981
- Reserve for financial assets at fair value through OCI	599,729
 Deferred Taxes fair value differences resulting from the evaluation of financial assets at fair value through OCI in foreign currencies 	(134,939)
. Expected credit losses for debt instruments at fair value through OC	231,664
- Special reserve	31,818
- Capital reserve	198,741
Total	2,173,280

1- General bank risk reserve

It represents the increase in the provisions calculated according to creditworthiness principles over the provision for impairment in accordance with the instructions of the Central Bank of Egypt issued on February 26, 2019 regarding the requirements for applying the IFRS9 standard, in addition to the remainder of the impact of the application of IFRS9 where the balance of the general banking risk reserve, IFRS9 reserve and the credit reserve were merged. The largest part of this reserve was used to offset expected credit losses upon the initial application of the international standard (1 July 2019)

2- Banking risk reserve - acquired assets

 $If the assets acquired by the Bank are not disposed of in accordance with the provisions of Article 60 of Law 88 of 2003 \ the general bank risk accordance with the provisions of Article 60 of Law 88 of 2003 \ the general bank risk accordance with the provisions of Article 60 of Law 88 of 2003 \ the general bank risk accordance with the provisions of Article 60 of Law 88 of 2003 \ the general bank risk accordance with the provisions of Article 60 of Law 88 of 2003 \ the general bank risk accordance with the provisions of Article 60 of Law 88 of 2003 \ the general bank risk accordance with the provisions of Article 60 of Law 88 of 2003 \ the general bank risk accordance with the provisions of Article 60 of Law 88 of 2003 \ the general bank risk accordance with the provisions of Article 60 of Law 88 of 2003 \ the general bank risk accordance with the provisions of Article 60 of Law 88 of 2003 \ the general bank risk accordance with the provisions of Article 60 of Law 80 of 2003 \ the general bank risk accordance with the provisions of Article 60 of Law 80 of 2003 \ the general bank risk accordance with the provisions of Article 60 of Law 80 of 2003 \ the general bank risk accordance with the provisions of Article 60 of Law 80 of 2003 \ the general bank risk accordance with the provisions of Article 60 of Law 80 of 2003 \ the general bank risk accordance with the provisions of Article 60 of Law 80 of 2003 \ the general bank risk accordance with the provisions of Article 60 of Law 80 of 2003 \ the general bank risk accordance with the provisions of Article 60 of Law 80 of 2003 \ the general bank risk accordance with the provisions of Article 60 of Law 80 of 2003 \ the general bank risk accordance with the provisions of Article 60 of Law 80 of 2003 \ the general bank risk accordance with the provisions of Article 60 of Law 80 of 2003 \ the general bank risk accordance with the provisions of Article 60 of Law 80 of 2003 \ the general bank risk accordance with the provisions of 2003 \ the general bank risk accordanc$ reserve shall be increased by 10% of the value of these assets annually during the year of retention by the Bank

3- Legal reserve

In accordance with the Bank's Articles of Association, an amount equal to 10% of the profits shall be deducted annually to form the statutory reserve. The General Assembly may stop this deduction when the reserve total equals 50% of the issued capital of the Bank

4- Fair value reserve - at Fair value through OCI

Represents revaluation differences arising from changes in the fair value of financial investments available for sale

5- Capital reserve

Representing the Profit sale of fixed assets

- 54 -

Notes to the Consolidated Financial Statements For the period ended March 31 2024



30- Shareholders' Dividends

Dividends are recognized when the general assembly of shareholders approves them. Dividends include the Employees' profit share and the board of directors' remuneration by deducting from the retained earnings about the end of the current fiscal year

31- Cash and cash equivalent

For the purpose of presenting the cash flow statement, cash and cash equivalents include the following balances maturing within less than 3 months from the date of acquisition

	March 31,2024	March 31,2023
	EGP Thousands	EGP Thousands
Cash and due from central bank of Egypt	518,115	630,338
Due from banks	33,570,515	11,881,378
Treasury bills and other governmental notes	2,131,950	3,427,000
	36,220,580	15,938,716

32- Contingent liabilities and commitments

(A) Legal claims

There are a number of existing cases filed against the bank in 31 March 2024 and provision has been made for some of them and no provision has been made for certain cases as no losses are expected

(B) Capital commitments

The capital commitments for the financial investment reached on the date of financial position 1,396,540 thousands as follows

	Investment value	Paid	Remaining
Financial assets at fair value through OCI	2,149,248	1,359,322	789,926
Fixed asset capital Commitment	-	-	392,367
	2,149,248	1,359,322	1,182,293

(B)/2 Commitment for operating leases

The total non-cancellable minimum operating leasespayment are as follows:

	March 31,2024	Dec 31,2023
	EGP Thousands	EGP Thousands
Not more than one year	1,210	1,295
More than a year and less than five years		=
More than five years	213,037	218,058
Total	214,247	219,354

March 31,2024

Dec 31,2023

(C) Loans, facilities and guarantees commitments

	EGP Thousands	EGP Thousands
Letter of guarantee	15,406,413	14,595,795
Letter of Credit (Import)	4,013,495	2,670,651
Letters of credit (Export-confirmed)	4,863,478	2,767,794
Shipping documents (Export)	523,810	967,846
Less : Cash cover	(4,412,370)	(4,038,375)
Net	20,394,826	16,963,712
Irrevocable commitments for credit facilities	2,893,413	2,821,794
Total	23,288,239	19,785,506

For External Use - 55 -



33. Tax status

- Corporate income Tax.
- The beginning of the years till 30/06/2019.

Tax Inspections done and pay all tax due.

• Year 2019-2020

The Tax Inspection has been completed, and the inspection differences for those years are being paid.

• Years 2021-2023

The bank submits the annual tax return on legal deadline and pay any tax due.

- Stamp Taxes
- The beginning of the years till 30/06/2020

Tax Inspections done and pay any tax due.

• 2020-2023 years

The bank submits the quarter tax return on legal deadline and pay any tax due.

- Salaries tax
- The beginning of the years till 31/12/2019

Tax Inspections done and pay any tax due.

• 2020 year

The Tax Inspection has been completed, and the inspection differences for those years are being paid.

• 2021-2022 years

Tax Inspections done and pay any tax due.

2023 year

The bank submits the tax returns on legal deadline and pay any tax due.

^{*} The bank submits tax returns on a regular basis and on the scheduled dates in accordance with the Unified Tax Procedures Law No. 206 of 2020



- Export credit guarantee company tax status:

- Salaries tax

- Salaries tax has been inspected and paid till 31-12-2021.
- The company is committed to submitting salary tax monthly to the Tax Authority and making quarterly and annual settlements within the legal deadlines.
- As of the first of January 2023, the company has joined the system for unifying salary tax standards of the Tax Authority, which calculates the tax on salaries.

- Corporate income Tax

- Corporate income tax was examined and paid till 2011, and the appeal was submitted on forms (19) within the legal deadlines for the years 2015/2017.
- The tax return was submitted on 12/31/2022 and the tax due was paid according to it on the legal dates.

- Stamp Taxes

- Stamp tax was inspected and paid till 2006.
- Years from 2007 to 2021 are being inspected.

- Real estate Taxes

• Tax has been paid till the year 2024.

- Egypt Capital Holding company tax status:

- Corporate income Tax:

• Years from 2010/2014

The company appeal for the tax inspection, the file transferred to the specialized internal committees, and the legal affairs sector assigned to take all measures towards filling a lawsuit and indeed a lawsuit number 35756 filed and the due taxes has been paid.

- salaries tax

• Years from 2010/2017

Tax inspection done and pay any tax due.

Years from 2018/2020

Tax inspection in progress.



- Stamp tax

• Years from 2010/2020

Tax inspection done and pay the tax due.

- Withholding tax

Form no. 41 submitted regularly, and the due tax paid, knowing that the last date of paying was 12/2023 and we were not notify of any notification by the tax authority.

- Egyptian Tourism Development Company tax status:

- Corporate income Tax

• <u>1999/2003 years</u>

Tax inspection done and pay the tax due.

• 2004 year

• Inspection done and appeal submitted on forms (19), the file transferred to the internal committees, and the due taxes paid, and 35% of the delay penalties has been paid according to Law No. (153) for year 2022.

• 2005/2009 years

The company was not included in the inspection sample for the 2005/2009 years and the tax returns approved in accordance to the law number 91 for 2005.

• 2010/2012

Inspection done and the file transferred to internal committees, the decision was made that there are no tax to be paid.

• 2013/2014

Inspection done and the file transferred to internal committees, and pay the tax due.

• 2015

The company received a 19-tax form, where the estimated tax on the company amounted to 889.2 thousand pounds and the appeal submitted on March 21, 2021, and a session has not been set to date.

• 2016/2023

The company submitted the annual tax returns on a regular basis for the years 2016/2023 according to law number 91, 2005 and its executive regulations.



- salaries tax

• From the beginning of the activity till 2019

Tax inspection done and pay the tax due.

Years 2020/2023

The company submitted the tax returns on a regular basis in the legal dates.

- Stamp tax

• From the beginning of activity until 31 December 2020

Tax inspection done and pay the tax due.

- Al-Masri company for real estate investments tax status:

- Corporate income Tax

- The company submits tax returns on a regular basis and on the scheduled dates in accordance with the Unified Tax Procedures Law No. 206.
- The company has been inspected (estimated) for the period from 2013/2014 and the tax amount is EGP 582 thousand, and the company paid with the declaration 377 thousand EGP, as well as the 2015 has been examined (estimated). The actual inspection was requested and awaiting it.
- A claim received to the company on 11/4/2021 for (estimated) inspection of the company for the year 2015 and the tax amount is EGP 5,785,506 and the appeal submitted within the legal deadlines.

A claim received to the company for (estimated) examination of the company for the year 2017, the tax amount is EGP 8,731,121, and the appeal submitted within the legal deadlines.

The appeals submitted within the legal deadlines and awaiting the actual inspections from the tax authority.

- salaries tax

• 2012/2019

Tax inspection done and the tax due have been determined.

- Stamp tax

2012/2019

Tax inspection done and pay the tax due.



A BETA for real estate investment tax status:

- Corporate income Tax

The company submits tax returns on a regular basis and on the scheduled dates in accordance with the Unified Tax Procedures Law No. 206 of 2020.

The actual inspection done for the years 2015\2017 and pay the tax due.

- salaries tax

A claim received to the company for (estimated) examination of the company for the years 2013/2019, and the appeal submitted within the legal deadlines. The appeal submitted on the legal dates and the actual examination requested.

- Stamp tax

•<u>2013/2019</u>

The actual inspection done and pay the tax due.

- Egypt Capital for real estate investments tax status:

- Corporate income Tax

The company submitted tax return in the legal dates and the last one submitted for the year ended in 31 Dec 2022.

-Tax inspection done for years 2013-2020 and pay the tax due and the final settlement is in process.

salaries tax

The tax authority was inspected for the years 2012 to 2019, and pay the tax due.

- Stamp tax

- Tax inspection done for the years 2012 to 2021 and the tax due have been determined and paid.

- Withholding tax

Form no. 41 submitted regularly, and the due tax was paid, moreover we did not receive any notification by the tax authority.



- Beta Financial Holding's tax status:

- Corporate income Tax

- The company submitted tax return in the legal dates.
- The tax authority was examined (estimated) tax for year 2017, and the company appealed that form on the legal dates and submitted the necessary documents for the inspection and is waiting for the inspection's results.
- The actual inspection for year 2020 requested, and all the requested documents submitted for that.
- salaries tax

• <u>2013-2020</u>

Tax inspection done and pay the tax due.

- Stamp tax

• 2013-2019

Tax inspection done and pay the tax due.

The International Holding Company for Development and Financial Investments tax status:

- Corporate income Tax

The company submitted tax return in a regular basis according to law number 91 2005 in the legal dates.

The company was inspected (estimated) for the years 2013,2017 and no official letter was received regarding this, and the actual inspection requested for the years 2013,2017 and 2019, and all the requested documents submitted for that.

- salaries tax

2012-2019

Tax inspection done and the tax due have been determined

- Stamp tax

• 2012-2020

Tax inspection done and pay the tax due.



the tourism investment company in Sahl Hashish tax status:

- Corporate income Tax:

The company enjoys a tax exemption for hotel activity until 31 December 2011

Tax inspection done till 2021 and the differences were paid.

- salaries tax

The beginning of the activity until 31 December 2016

Tax inspection done and the differences were paid.

• 2017-2020

The company inspected and appeal on the result submitted on the legal dates and the resulted tax differences amounted to 55k EGP were paid.

• 2021-2022

All required documents submitted and the results are awaiting.

- Stamp tax

The beginning of the activity until 2020

Tax inspection done and the differences were paid.

- Real Estate

The company pay the tax for the years 2013-2023, the company obtained a payment clearance.

- the EBE Factor tax status:

- Corporate income Tax:

The beginning of the activity until 31 March 2024

- The company has not been inspected from the beginning of the activity.
- The company submitted tax returns on the legal dates.

- salaries tax

The beginning of the activity until 31 December 2023

- The company has not been inspect from the beginning of the activity.
- The company submitted tax returns on the legal dates.



- Stamp tax

The beginning of the activity until 31 December 2023

The company has not been inspect from the beginning of the activity and the due tax paid on the legal dates.

- Withholding tax

Form no. 41 submitted regularly, and the due tax paid on the legal dates.

34. Mutual Funds

law	Export Development Bank of Egypt first mutual fund (The Expert fund) the capital market law No. 95 for the	Export Development Bank of Egypt Fund -The Second - The Monetary the capital market law No. 95 for the year	Export Development Bank of Egypt Fund - The Third - Fixed Income Instruments the capital market law No. 95 for the year 1992
company	year 1992 Azimut for funds and securities portfolios management	Azimut for funds and securities portfolios management	Prime Investments Asset Management
No. of certificates at foundation	1,000,000	2,867,466	612,501
No of certificates were allocated to the bank	50,000	143,400	50,000
nominal value	33.33	100	100
The number of the outstanding certificates on the date of balance sheet	106,411	1,265,015	52,221
the number of owned certificates by the bank	79,191	39,440	50,000
The Bank percentage from total no. of certificates	74.42%	3.12%	95.75%
The redemption value per certificate as of Sept. 30, 2023	294.64	587.4505	413.1660
fees and commission income/other fees collected as of 30 Sept. 2023	33.9 Thousands	645.7 Thousands	28.4 Thousands



35. Comparative Figures:

• Some comparative figures have been reclassified to conform to the current year's financial presentation.

36. Significant Events:

- The Central Bank's Monetary Policy Committee, to confront inflationary pressures and preserve the macro economy, raised the lending and discount rates by 600 points on March 6, 2024 and this increase had a positive impact on the interest margin and, in turn, on the net income from the return.
- The Central Bank has adopted policies that serve the flexibility of foreign exchange rates in a way that helps attract foreign investments, noting that the rises in exchange rates had an impact on the items of assets and liabilities of a monetary nature, as well as the income statement and the evaluation of currency positions, as shown in Notes 7 and 9.
- The Bank continues to deal with market variables through the application of flexible policies, taking into account that the economic situation is an estimated and uncertain matter, and the management will continue to regularly evaluate the current situation and its effects.